SPITZER EVIDENCE FOR A LATE-HEAVY BOMBARDMENT AND THE FORMATION OF UREILITES IN η CORVI At \sim 1 Gyr

C. M. Lisse 1,9 , M. C. Wyatt 2 , C. H. Chen 3 , A. Morlok 4 , D. M. Watson 5 , P. Manoj 5 , P. Sheehan 5 , T. M. Currie 6 , P. Thebault 7 , and M. L. Sitko 8

JHU-APL, 11100 Johns Hopkins Road, Laurel, MD 20723, USA; carey.lisse@jhuapl.edu
 Institute of Astronomy, University of Cambridge, Madingley Road, Cambridge, CB3 0HA, UK; wyatt@ast.cam.ac.uk
 STScI, 3700 San Martin Drive, Baltimore, MD 21218, USA; cchen@stsci.edu
 Department of Earth and Planetary Sciences, The Open University, Milton-Keynes, UK; a.morlok@open.ac.uk
 Department of Physics and Astronomy, University of Rochester, Rochester, NY, USA; dmw@pas.rochester.edu, manoj@pas.rochester.edu, psheeha2@mail.rochester.edu
 NASA-GSFC, Code 667, Greenbelt, MD 20771, USA; thayne.m.currie@nasa.gov
 Observatoire de Paris, F-92195 Meudon Principal Cedex, France; philippe.thebault@obspm.fr
 Space Science Institute, 475 Walnut Street, Suite 205, Boulder, CO 80301, USA; sitko@spacescience.org
 Received 2011 January 28; accepted 2011 September 16; published 2012 February 21

ABSTRACT

We have analyzed *Spitzer* and NASA/IRTF 2–35 μ m spectra of the warm, \sim 350 K circumstellar dust around the nearby MS star η Corvi (F2V, 1.4 ± 0.3 Gyr). The spectra show clear evidence for warm, water- and carbon-rich dust at \sim 3 AU from the central star, in the system's terrestrial habitability zone. Spectral features due to ultra-primitive cometary material were found, in addition to features due to impact produced silica and high-temperature carbonaceous phases. At least 9×10^{18} kg of 0.1–100 μ m warm dust is present in a collisional equilibrium distribution with $dn/da \sim a^{-3.5}$, the equivalent of a 130 km radius Kuiper Belt object (KBO) of 1.0 g cm³ density and similar to recent estimates of the mass delivered to the Earth at 0.6–0.8 Gyr during the late-heavy bombardment. We conclude that the parent body was a Kuiper Belt body or bodies which captured a large amount of early primitive material in the first megayears of the system's lifetime and preserved it in deep freeze at \sim 150 AU. At \sim 1.4 Gyr they were prompted by dynamical stirring of their parent Kuiper Belt into spiraling into the inner system, eventually colliding at 5–10 km s⁻¹ with a rocky planetary body of mass \leq $M_{\rm Earth}$ at \sim 3 AU, delivering large amounts of water (>0.1% of $M_{\rm Earth's~Oceans}$) and carbon-rich material. The *Spitzer* spectrum also closely matches spectra reported for the Ureilite meteorites of the Sudan Almahata Sitta fall in 2008, suggesting that one of the Ureilite parent bodies was a KBO.

Key words: astrochemistry – infrared: planetary systems – Kuiper belt: general – planet-disk interactions – planets and satellites: dynamical evolution and stability – techniques: spectroscopic

Online-only material: color figures

1. INTRODUCTION

Solar system chronology and Spitzer studies of debris disks provide a strong motivation for investigating the nature of collisions in gigayear-old star systems. The lunar and terrestrial impact records suggest a high frequency of collisions, tailing down rapidly thereafter, at 0.6-0.8 Gyr after the birth of our solar system (the so-called late-heavy bombardment or LHB; Tera et al. 1974; Wetherill 1975; Kring & Cohen 2002; Ryder 2002, 2003; Chapman et al. 2007; Jørgensen et al. 2009). Numerical models show that planetary migration of Jupiter and Saturn through a 2:1 orbital resonance at ~1 Gyr can force Uranus and Neptune to migrate outward and destabilize an originally massive Kuiper Belt planetesimal population, causing more than 99% of the planetesimals to dynamically scatter, eventually leaving the system, or, for a minority, colliding with another orbiting body (Gomes et al. 2005; Tsiganis et al. 2005). Using sub-millimeter imaging, Wyatt et al. (2005) detected a luminous, massive cold debris belt around η Corvi at \sim 1 Gyr, in a \sim 150 AU radius ring tilted at about 45° to the line of sight from Earth, suggesting that the system's Kuiper Belt is dynamically active and supplying the cold debris belt through collisions. IRAS measurements in 1983 of the same system showed a definite strong excess of emission

over the stellar photosphere at 12 and 25 μ m, demonstrating the presence of warm circumstellar dust within a few AU of the primary as well, dust which could have been created in an LHB-like collision. The timing, high dust luminosity, presence of both warm and cold dust, and structure in the cold dust belt thus make η Corvi a good candidate for a system that contains massive, migrating planets that are in the process of dynamically destabilizing their surrounding icy outer planetesimal population, while also causing a Kuiper Belt object (KBO)–inner system object collision.

Optically thin, gas-poor debris disks around 5 Myr-5 Gyr old stars are important signposts for planet formation and evolution, since their sustained emission implies the presence of a reservoir of massive, colliding self-gravitating planetesimals (e.g., Backman & Paresce 1993; Zuckerman & Song 2004; Wyatt 2008; Kenyon & Bromley 2008). The prevalence of debris disks around Sun-like stars and more massive stars (20%-60%; Rieke et al. 2005; Su et al. 2006; Currie et al. 2008a; Carpenter et al. 2009a) implies that the formation of these planetesimals is common; our own solar system contains debris dust and planetesimals in two small belts-warm dust and rocky, metal-rich bodies in the asteroid belt at 2-4 AU, cold dust and icy planetesimals in the Kuiper Belt at 30-60 AU. Therefore, constraining the evolution and composition of debris disks around other stars provides a crucial context for the formation and present-day properties of the solar system.

⁹ Current address: Planetary Exploration Group, Space Department, Johns Hopkins University, Applied Physics Laboratory, 11100 Johns Hopkins Road, Laurel, MD 20723, USA.

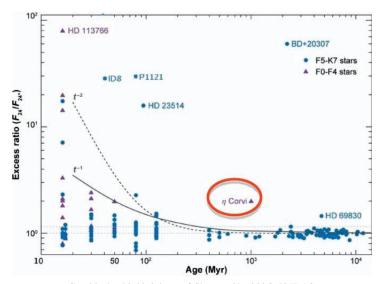


Figure 1. Dusty disk IR excess flux vs. system age. η Corvi is the third brightest of Chen et al.'s (2006) 59 IRAS-excess systems, and the only one which is a "mature" MS system of ~1.4 Gyr age, or about 1/3 of its total MS lifetime. The 1/t and 1/t² trend lines fit most of the sources in the current sample except outliers like η Corvi, which clearly has a high $L_{\rm IR}/L_* = 3 \times 10^{-4}$ for its age, suggesting something unusual has occurred in this system.

(A color version of this figure is available in the online journal.)

Large photometric studies of many debris disks and targeted spectroscopic studies of individual debris disks conducted with the Spitzer Space Telescope have constrained the typical locations of debris-producing collisions, the evolution of the emission from these collisions, and, in some cases, the chemical composition of and events identified by the colliding parent bodies. Most debris disks have dust temperatures colder than \sim 150–200 K, consistent with debris produced from icy colliding planetesimals (e.g., Chen et al. 2006; Currie et al. 2008b; Carpenter et al. 2009b; Lawler et al. 2009). The frequency of warm (>200 K) debris dust is low, <5%-10% regardless of age, indicating that planetesimal collisions in the terrestrial zone or asteroid-belt-like regions are rare or have a small observational window, consistent with expectations from theory (e.g., Carpenter et al. 2009b; Morales et al. 2009; Currie et al. 2007, 2008b; Kenyon & Bromley 2004; Wyatt et al. 2007; Moor

With the possible exception of the youngest debris disks (~5–20 Myr), mid-to-far-IR debris disk luminosities define an envelope that decays with time as $\sim 1/t$, consistent with a lowvelocity (<1 km s⁻¹) collisional grinding of a planetesimal belt that has finished growing larger bodies, especially for Gyrold systems (e.g., Rieke et al. 2005; Su et al. 2006; Wyatt 2008; Löhne et al. 2008; Currie et al. 2008a, 2009; Kenyon & Bromley 2008, 2010; Hernandez et al. 2009). As a whole, most debris disk spectra are featureless, consistent with optically thick grains (>10 μ m) and thus a lack of copious, small debris from massive collisions (e.g., Chen et al. 2006; Carpenter et al. 2009a). The rare debris disks with strong mid-IR spectral features typically have young ages (~10-20 Myr) and high luminosities, likely due to copious production of warm small dust by major processes of solar system formation and evolution, such as terrestrial planet formation, catastrophic impacts like the Moon-forming event, and terrestrial zone water delivery (e.g., Lisse et al. 2008, 2009; Currie et al. 2011).

In light of *Spitzer* photometric and spectroscopic studies, the large majority of debris disks around Gyr-old stars seem to almost always: (1) have low luminosities consistent with material produced slowly by collisional grinding and parent body

sublimation, (2) lack strong solid-state features produced by copious fine, but ephemeral dust and (3) lack warm, inner system dust. Therefore, older debris disks with high luminosities, solid states' spectral features, and warm dust comprise an exceptionally rare class of objects (frequency $\sim 1\%$ –2%; Gaspar et al. 2009) that may be diagnostic of recent, massive collision events in the inner few AU of a system and may provide a context for important dynamical effects that occurred in the solar system well after planet formation finished. For example, BD 20 + 307 and HD 106797 are well-studied examples of Gyrold stars surrounded by unusually luminous warm debris disks; spectral modeling reveals solid-state spectral features produced by transient dust from recent collisional events (e.g., Song et al. 2005; Fujiwara et al. 2009; Weinberger et al. 2011).

 η Corvi, a nearby main-sequence star with a debris disk, is another rare candidate for study, as it contains detectable cold and warm dust reservoirs of high luminosity presenting strong spectral features. Of the 59 IRAS excess systems observed by Spitzer and studied by Chen et al. 2006, it is the third brightest and exhibits the third highest disk luminosity $(L_{\rm IR}/L_* = 3 \times 10^{-4})$. Of 44 stellar systems now observed by the Keck Interferometer, it is one of only three for which an extended disk of warm dust emission at 10 μ m was significantly detected (Stark et al. 2009; Millan-Gabet et al. 2009, 2011), at a level of 1389 \pm 273 zodis (1 σ). However, unlike most mid-IR high-luminosity debris disks, it is an old mainsequence star (\sim 1 Gyr), and its excess emission at 24 μ m lies well outside the range defined by most stars of its age (Figure 1; Wyatt 2008). Furthermore, simple modeling of its optical through far-IR spectral energy distribution (SED; Figure 2(a)) shows that η Corvi's dust emission likely originates from two dust reservoirs with graybody temperatures of ~35 K and 350 K (Bryden et al. 2009; Matthews et al. 2010). While the \sim 35 K reservoir matches well with the predicted temperature of the cold dust at \sim 150 AU detected in the sub-millimeter by Wyatt et al. (2005), the temperature of the warm component implies the presence of copious dust in terrestrial zone regions that can explain the IRAS $12/25 \mu m$ excess but is otherwise poorly understood. Bryden et al. (2009) obtained interferomet-

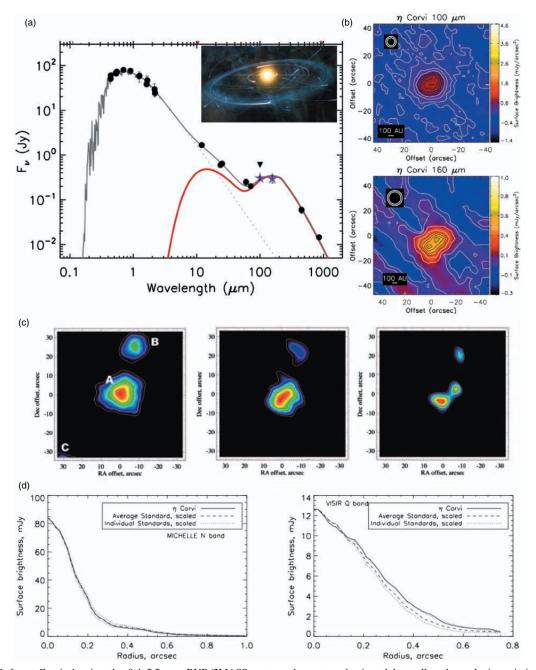


Figure 2. (a) SED for η Corvi showing the 0.4–2.2 μ m BVR/2MASS system photometry dominated by stellar photospheric emission, the 12–100 μ m stellar/circumstellar dust MIR flux measurements of IRAS and *Spitzer*, and the 100–1000 μ m cold FIR excess measured by *Herschel* and JCMT/SCUBA [2]. The solid gray line represents the combined fit to the η Corvi SED using a two-blackbody model (red) with warm (350 K) and cold (35 K) dust reservoirs and emission from a Kurucz F2V photosphere normalized to the BVR/2MASS photometry (dashed line). (b) 100 μ m (top) and 160 μ m (bottom) *Herschel* PACS FIR images of η Corvi, after Matthews et al. (2010). Contours are shown at 0%, 10%, 30%, 50%, 60%, 70%, 80%, 90%, and 99% of the peak in the map. Circles in the upper left corner of each panel mark the nominal beam sizes. (c) JCMT/SCUBA submm images of η Corvi at 850 μ m (15″8 resolution), 450 μ m (at 13″7 resolution), and 450 μ m with an effective resolution of 9″5 (after Wyatt et al. 2005). In all images, the observed sub-millimeter emission is from cold KB dust at a distance of ~150 AU (LTE ~ 35 K) from the primary; the star itself is not visible. Biolabate structure due to a tilted ring system is evident in the 160 μ m and high-resolution 450 μ m images. The second source toward the top in the sub-millimeter images is in the background and not relevant. (d) GEMINI and VLT profiles of η Corvi N and Q emission compared to point stellar sources, showing the lack of resolved extension for the warm dust flux outside 3.5 AU (after Smith et al. 2008).

ric measurements demonstrating that the middle regions of the system are empty of dust, and the system structure is qualitatively consistent with dynamical sculpting of sub-millimeter emitting dust by ice-giant or gas-giant planets (Wyatt et al. 2005; Kuchner & Stark 2010). Analysis of the η Corvi debris disk may thus provide an important study of LHB-like events which occurred well after a system's planets finished forming.

In this paper, we analyze in detail *Spitzer* η Corvi IRS 5–35 μ m and the Infrared Telescope Facility (IRTF)/SPeX 2–5 μ m spectral measurements of the warm dust component, utilizing strong features in the near- and mid-IR spectrum to allow us to determine the major dust components producing the observed emission. We have used a similar methodology to study the amount, kind, and location of the dust and water-gas/ice excavated from the comet 9P/Tempel 1 (Lisse et al. 2006), the

Table 1
Properties of Star η Corvi (HR 4775; HD 109085)

Name	Spectral Type	<i>T</i> ★ (K)	M_{\bigstar} (M_{\odot})	R_{\bigstar} (R_{\odot})	L_{\bigstar} (L_{\odot})	d (pc)	Age (Gyr)	$L_{ m IR}/L_{ m bol}$	r _{dust} (AU)	T _{dust} (K)	$v_{\rm dust}$ (km s ⁻¹)
HD 10958	F2V	6830 -6950	1.4	1.6	4.9 -5.0	18.2	1.1 -1.7	3-4 ×10 ⁻⁴	150 3.0	35 350	3 20

Notes. Data from Nordstrom et al. (2004), Chen et al. (2006), and Matthews et al. (2010). For dust at 3.0 AU and $M_{\bigstar} = 1.4 M_{\odot}$, $v = \sqrt{(GM_{\bigstar}/r)} = \sqrt{(G1.4 M_{\odot}/3.0 \text{ AU})} = \sqrt{(GM_{\odot}/2.1 \text{ AU})}$.

dust and water ice found in comet C/1995 O1 (Hale-Bopp) and the comet-dominated primordial disk around the Herbig A0 star HD 100546 (Lisse et al. 2007a), in the dense zody cloud around the 2-10 Gyr old K0V star HD 69830 (Lisse et al. 2007b), in near orbit around the ancient DZ white dwarf GD29-38 (Reach et al. 2009), and in the terrestrial planet forming region around the young A/F stars HD 113766 (Lisse et al. 2008) and EF Cha (Currie et al. 2011). We were able to obtain a good model fitted to the η Corvi warm dust spectrum and found that the best spectral match was from the very primitive material found at 13 AU in the gas-rich, giant planet forming system HD 100546, and the best solar system material match was to the mixed polyglot primitive carbon-rich/differentiated igneous materials found in the Sudan Almahata Sitta Ureilite meteor fall of 2008. The η Corvi warm disk material is even more primitive and carbon-rich than the material found in comets, with a total amount of mass exceeding that found in the largest Centaur or the averaged-sized KBO in our solar system. The best-fit particle size distribution (PSD) for the warm dust is close to that expected for a system in collisional equilibrium with the smallest particles removed by radiation pressure. These facts coupled together argue for a very primitive icy parent body for the warm dust one, formed very early in the system's history, and large enough to capture and gravitationally bind water ice and the most volatile of protoplanetary carbonaceous species. Coupled with the \sim 3 \times 10⁴ times more massive extended cold sub-millimeter disk of Wyatt et al. (2005), we infer that the Kuiper Belt of the η Corvi system at \sim 1 Gyr is in an excited state, leading to scattering of large primitive bodies into the inner regions of the system, where moderate velocity impacts and subsequent collisional grinding processes release their icy, carbon-rich dust, similar to the events predicted to have formed the Ureilite meteor parent body at 0.6-0.8 Gyr after CAI formation during the LHB in our own solar system.

2. OBSERVATIONS

2.1. Stellar Data for the η Corvi System

 η Corvi (HR4775, HD 109085), the sixth brightest star in the northern constellation Corvus, is a solitary F2V main-sequence ("dwarf") star located 18.2 pc away from Earth, absolute $V_{\rm mag} = 2.99$, of approximately solar metallicity (Casagrande et al. 2011), and is somewhat bigger ($M=1.4~M_{\odot}$) and hotter ($T_{\rm eff} \sim 6800~{\rm K}$) and about five times more luminous than the Sun (Table 1). To zeroth order, the BVR/2MASS/IRAS/Spitzer SED (Figure 3) for the circumstellar material orbiting η Corvi is well described by a Kurucz F2V photospheric emission model plus the emission from two graybody sources at temperatures \sim 350 and 35 K with $L_{\rm IR}/L_*=3\times10^{-4}$ (Bryden et al. 2009; Matthews et al. 2010; Figure 2(b)). Based on its stellar type, rotation rate, metallicity, and X-ray activity, η Corvi's age was estimated by Nordstrom et al. (2004) to be $1.4\pm0.3~{\rm Gyr}$; from its position relative to evolutionary tracks in the HR diagram,

Mallik et al. (2003) determined a stellar age of 1.3 Gyr. E. Mamajek (2011, private communication), using Bertelli et al. (2009) isochrones and evolutionary tracks and Z=0.017 and Y=0.26 for a solar composition star, finds an age of 1380 ± 190 Myr and a mass of 1.44 ± 0.01 M_{\odot} . In this work, we adopt a working age of 1.4 Gyr for η Corvi in our calculations, but noticing the range of age estimates and typical stellar age uncertainties on the order of a factor of two, also write the age as ~ 1 Gyr for the sake of argument.

2.2. Spitzer and IRTF Observations of η Corvi

For their *Spitzer* IRS observations of η Corvi conducted on 2004 January 5, Chen et al. (2006) utilized a combination of the short-low (5.2–14.0 μ m, $\lambda/\Delta\lambda \sim 90$), short-high (9.9–19.6 μ m, $\lambda/\Delta\lambda \sim 600$), and long-high (18.7–37.2 μ m, $\lambda/\Delta\lambda \sim 600$) modules. In order to avoid time-consuming peak-up, the observatory was operated in the IRS spectral mapping mode where a $2 \times$ 3 raster (spatial × dispersion, centered on the nominal star position) was performed, with 1 cycle of 6 s integration at each position (Watson et al. 2004). Because of significant off-center pointing alignment in the as-performed raster map, and great improvements over the last five years in the understanding of IRS pointing effects, individual pixel gain, dark current, linearity, and bad pixel behavior, the spectra were re-extracted from the Spitzer archive for this work and re-calibrated using SMART Version 17 with optimized, model point-spread function (PSF) based extraction for the SL order (Lebouteiller et al. 2010) and defringing/tilting of the LH orders (Higdon et al. 2004). Correcting for the off-center pointing was found to be especially important, as it can lead to potential changes in response of up to 50% in the short wavelength orders, which could have potentially been the cause of the interesting and complicated structure in the 5–9 μ m region of the η Corvi spectrum.

Re-reduction of the SL data was done using the opposite nod position for sky subtraction and optimal point-source extraction (OPS) in the SMART program. With OPS, the SL spectra are extracted by fitting an empirically derived PSF to the profile of the object that optimizes the signal-to-noise ratio (S/N) of the observation in each wavelength bin. This is different from the standard "tapered column" extraction method, which is based on co-adding the flux in the cross-dispersion direction within a window large enough to contain (most of) the source flux for a typical point source. OPS results in much more stable measurements at the cost of greatly increased time and computing power expenditures per spectral extraction. The high-resolution SH and LH data included no sky data and were extracted with a full slit extraction. The local background was determined using the signal level in the wings of the PSF. The LH data also suffered from "order tilting" or "bowing" of the spectral orders, seen as mismatches between orders and non-physical tilting of the continua as a result of a time- and position-dependent current on the array. To correct this we employed the *Spitzer* Science Center program *DarkSettle* (Ref:

Spitzer Data Analysis Cookbook) which uses a set of BCD data to calculate a time- and position-dependent smoothed background and removes it from the data. Data from standard stars α Lac for SL and ξ Dra for SH and de-tilted LH were prepared identically, and then template spectra were divided by the data to produce relative spectral response functions (RSRFs). Our η Corvi data were then multiplied by these RSRFs to calibrate the flux.

For this work we have used SL data from 5.2–9.9 μ m, SH data from 9.9–19 μ m, and LH data from 19–35 μ m. Care was taken to verify the robustness of the derived spectra; e.g., the spectra were extracted by two different analysts, and the results were found to agree closely, within $\pm 2\sigma$, for each spectral bin. We have also checked to verify that the spectral features in the SL module were found in both nods, and that they disappear in the difference to better than 2σ , arguing that they are due to real onsky photoresponse and not detector systematics. Comparison of the extracted SL and SH fluxes in the 9.9–14.3 μ m region where they overlap produced excellent agreement, within 2σ , verifying that the relative calibration used for the SL and SH orders was good; MIPS and IRS photometry at 16, 22, and 24 μ m was used to tie down the longer wavelength absolute calibration of the SH and LH orders to within 10%. In the end, a total of 1764 independent spectral points were obtained over the range 5.2–37 μ m. The resulting spectra have 117 data points taken with the SL orders at R = 60-120 from 5.2–9.9 μ m, and 1647 data points taken with the SH/LH orders at R = 600-650 from 9.9–35 μ m. The median S/N of the SL data is 24 and of the SH/LH data is 37.

Supporting observations of η Corvi at 2.2–5.1 μ m were made by our group on 2011 April UT using the SPeX near-infrared spectrometer (Rayner et al. 2003; Vacca et al. 2003) on the NASA/IRTF 3 m telescope on Mauna Kea. The data were obtained in LXD 2.1 mode at $R \sim 2500$ with the narrow 0'.'3 slit (5.4 AU at 18 pc) centered on the star using 300 s integration times and on-sky nodding. The airmass = 1.47, $S/N > 80 \eta$ Corvi observations were interleaved with observations of nearby A-star standards. Data reduction was performed using the SPeXTools software package (Cushing et al. 2004) in a manner identical to that used for the 200 stars of the SPeX Cool Star library (Rayner et al. 2009). The resulting stellar spectra, demonstrating good H-atom emission lines, compared well to dwarf F-star standards listed in the spectral library and Kurucz models of an F2V stellar photosphere. Due to opacity issues, only the high-fidelity 2.2–2.5, 2.8–4.2, and 4.5–5.1 μ m data from the high atmospheric transmission windows were used in

The η Corvi disk excess flux was then calculated by removing the stellar photospheric contribution from the IRS and SPeX spectra. The photospheric contribution was modeled by assuming that the η Corvi spectrum is represented by an F2V star with an age of 1.4 ± 0.3 Gyr (Nordstrom et al. 2004). The star was assumed to have solar abundance, $\log g = 3.9$, and E(B-V) = 0.01 (determined using the Cardelli et al. 1989 extinction law). The absolute stellar photospheric flux was then estimated by minimum χ^2 fitting of the appropriate Kurucz stellar atmosphere model to optical and Two Micron All Sky Survey (2MASS; $0.3-3 \mu m$) archival photometry of η Corvi (see http://nsted.ipac.caltech.edu/).

In the resulting excess spectrum, flux below 6 μ m appears to be dominated by a strong upturn increasing towards shorter wavelengths that is consistent with Spitzer/IRS and IRTF/SPeX measurements of scattered light from a high albedo dust excess

(Figure 3(a)). Highly structured thermal emission is found longward of $6 \mu m$ in the LRS excess spectrum, although the 34.8–35.3 μ m range is very noisy and uncertain, so that for the thermal spectral decomposition described in this paper, we have used the more limited spectral range 6.0–34.7 μm as the measure of the goodness of fit. We have also masked out two very sharp, narrow spectral features, at 6.7 and 23.5 μ m, that are likely artifacts, but are mentioned here for completeness, especially if they are found in the future to be instead narrow emission lines (e.g., the 6.7 μ m feature may be an emission line of water). In any case, we do not model them for the results presented in this work. Also, from the upturn in the low-frequency structure in the spectral baseline, there appear to be potential broad, solid-state emission features at \sim 12 and \sim 17 μ m (Figures 4(a) and (b)), but at such low S/N that they do not affect the calculation used to find allowed models (i.e., within the 95% confidence limit, hereafter C.L.) significantly, and thus are not considered to be detected. Again, they are mentioned for completeness in case future work or analysis should show them to be of importance.

2.3. Quick Findings

The photosphere-removed flux is presented and compared to other significant mid-IR dust spectra in Figures 3(b) and 3(c). From our knowledge of the primary star and the amplitude of the excess spectrum and its run versus wavelength, and our experience with other Spitzer mid-IR dusty disk spectra, we can immediately discern a number of important findings: (1) the temperature of the warm dust is in the 300–400 K range; (2) there are multiple fine emission features present, indicative of dust with sizes of 1 to 100 microns; (3) the spectrum of the \sim 1 Gyr old η Corvi warm dust best matches the spectrum in our inventory that was measured for the \sim 10 My dust found around the young Herbig star HD 100546, a system understood to be in the process of disk clearing, comet aggregation, and giant planet formation (Lisse et al. 2007a); (4) the spectrum is very rich in 5–8 μ m emission features, indicative of abundant carbon-rich dust; (5) the total mass of dust is relatively large, equivalent to the mass of one of the larger Centaurs or smallto-medium-sized icy moons and KBOs in our solar system; and (6) the upturn in flux below 6 μ m is much too steep to be due to blackbody emission; it can, however, be well explained by high albedo (Bond Albedo > 90%) water-ice-rich material with size distribution $dn/da \sim a^{-3.5}$ scattering light from an n Corvi primary with \sim 7000 K color temperature (Figure 3(a)). All of these findings are consistent with an icy Centaur or KBO parent body source for the warm dust in the η Corvi system.

In the next Sections, 3 and 4, we present a sophisticated spectral model and then use it to study in detail the *Spitzer* IRS η Corvi dust thermal signature, adding to the quick findings listed here. Finally, in Section 5, we bring all the findings together, both direct interpretations and model derived results, and use them to deduce what is occurring in the η Cori system.

3. THE DEEP IMPACT TEMPEL 1 DUST MODEL

To further understand the information contained in the *Spitzer* η Corvi IRS spectra, we applied a more detailed spectral modeling analysis, based on the results of two recent solar system spacecraft experiments: Deep Impact and STARDUST. Here we summarize the relevant portions of the Deep Impact

experiment, its *Spitzer* IRS measurement, the Tempel 1 dust model created to interpret the measurements, and its predictions versus the material returned by the STARDUST sampling experiment. Further details of the spectral analysis are described in the literature in the supplementary online material for Lisse et al. (2006), and in the main text of Lisse et al. 2007a.

3.1. Deep Impact

The recent Deep Impact hypervelocity experiment, one of the few direct man-made astrophysical experiments on record, produced a mix of materials—volatilized cometary material, silicaceous droplets, and excavated, largely unprocessed bulk material—after a small bolide of ~370 kg mass impacted the nucleus of comet 9P/Tempel 1 (hereafter Tempel 1) at 10.2 km s^{-1} on 2005 July 4, when the comet was 1.51 AU from the Sun (A'Hearn et al. 2005; Melosh et al. 2006; Richardson et al. 2007). Due to the very low bulk modulus (<10 kPa) and escape velocity ($\sim 1 \text{ m s}^{-1}$) of the nucleus, the ejected material was heavily dominated, by 2-3 orders of magnitude in mass, by the excavation of bulk unprocessed material, as were the Spitzer emission spectra. This bulk material was excavated from the nucleus from depths as large as 30 m and was largely unaltered (except for disruption of loosely held macroscopic porous particles into their individual sub-fractal, micron-sized components), as demonstrated by the presence of significant amounts of non-refractory water-ice in the ejecta (Lisse et al. 2006; Sunshine et al. 2006). The ejected material cooled from the effects of the impact within seconds to minutes, and separation of the ejecta emission spectrum from blackbody emission at LTE due to large, optically thick dust particles in the ambient coma was easily made. Spitzer IRS 5-35 µm spectra were taken within minutes of the impact, both before and after. The resulting highly structured spectrum of the ejecta showed over 16 distinct spectral features at flux levels of a few Janskys (Lisse et al. 2006) that persisted for more than 20 hr after the impact.

3.2. Thermal Emission

The emission flux at wavelength λ from a collection of dust is given by

$$F_{\lambda,\text{mod}} = \frac{1}{\Delta^2} \sum_{i} \int_{0}^{\infty} B_{\lambda}(T_i(a, r_*)) \cdot \text{Emissivity}_i(a, \lambda)$$
$$\cdot \pi a^2 \frac{dn_i(r_*)}{da} \cdot da, \tag{1}$$

where T is the particle temperature for a particle of radius a and composition i at distance r_* from the central star, Δ is the distance from Spitzer to the dust, B_{λ} is the blackbody radiance at wavelength λ , emissivity is the emission efficiency of a particle of radius a and composition i at wavelength λ , dn/da is the differential PSD of the emitted dust, and the sum is over all species of material and over all particle sizes. Our spectral analysis consists of calculating the emission flux for a model collection of dust, and comparing the calculated flux to the observed flux. The emitted flux depends on the composition (location of spectral features), the particle size (feature to continuum contrast), and the particle temperature (relative strength of short versus long wavelength features), and we discuss each of these effects below.

3.3. Composition

To determine the mineral composition the observed IR emission is compared with the linear sum of laboratory thermal

infrared emission spectra. As-measured emission spectra of randomly oriented, micron-sized powders were utilized to directly determine emissivity (a, λ) . The material spectra were selected by their reported presence in interplanetary dust particles, meteorites, in situ comet measurements, young stellar objects (YSOs), and debris disks (Lisse et al. 2006). Specific sources for the emmisivity data used for the minerals identified in our bestfit model of the η Corvi circumstellar material include the Jena (http://www.astro.uni-jena.de/Laboratory/OCDB), MGS/TES (http://tes.asu.edu), and Glaccum (1999) spectral data libraries, as well as emission spectra supplied by Koike et al. (2000, 2002) and Chihara et al. (2002) for silicates; Kemper et al. (2002) for carbonates; Keller et al. (2002), Kimura et al. (2005), and Nuth et al. (1985) for sulfides; Draine & Li (2007) for PAHs; Hanner (1984) and Edoh (1983) for amorphous carbon; and Koeberl (1988) for tektite silica. By building up a spectral library, we tested for the presence of over 100 different species in the T1 ejecta, approaching the problem in as unbiased a fashion as possible. We also expected, given the large number of detectable important atomic species in astrophysical dust systems (H, C, O, Si, Mg, Fe, S, Ca, Al, Na, ...) that the number of important species in the dust would be on the order of ~ 10 .

The list of materials tested included multiple amorphous silicates with olivine-like and pyroxene-like composition (forsterite, fayalite, clino- and ortho-pyroxene, augite, anorthite, bronzite, diopside, and ferrosilite); phyllosilicates (such as saponite, serpentine, smectite, montmorillonite, and chlorite); sulfates (such as gypsum, ferrosulfate, and magnesium sulfate); oxides (including various aluminas, spinels, hibonite, magnetite, and hematite); Mg/Fe sulfides (including pyrrohtite, troilite, pyrite, and ningerite); carbonate minerals (including calcite, aragonite, dolomite, magnesite, and siderite); water-ice, clean and with carbon dioxide, carbon monoxide, methane, and ammonia clathrates; carbon dioxide ice; graphitic and amorphous carbon; and the neutral and ionized polycyclic aromatic hydrocarbon (PAH) emission models of Draine & Li (2007).

A model phase-space search easily ruled out the presence of a vast majority of our library mineral species from the T1 ejecta. Only convincing evidence for the following as the majority species in the Tempel 1 ejecta was found (Lisse et al. 2006): crystalline silicates such as forsterite, favalite, ortho-enstatite, diopside, ferrosilite, and amorphous silicates with olivine-like and pyroxene-like composition; phyllosilicates similar to nonerite, smectite, saponite, and talc; sulfides such as ningerite and pyrrohtite; carbonates such as magnesite and siderite; water-gas and ice; amorphous carbon (and potentially native Fe:Ni); and ionized PAHs. This list of materials compares well to numerous in situ and sample return measurements (e.g., the Halley flybys and the STARDUST sample return; see Lisse et al. 2007a for a detailed list). These seven classes of minerals (Ca/Fe/Mg-rich silicates, carbonates, phyllosilicates, waterice, amorphous carbon, ionized PAHs, and Fe/Mg sulfides; 15 species in all), plus silicas, have now been successfully used to model thermal emission from dust emitted by six solar system comets, four extra-solar YSOs, and two mature exo-debris disks (Lisse et al. 2006, 2007a, 2007b, 2008, 2009).

3.4. Particle Size Effects

Particles of 0.1–100 μ m are used in fitting the 5–35 μ m data, with particle size effects on the emissivity assumed to vary as

1 – Emissivity
$$(a, \lambda) = [1 - \text{Emissivity}(1 \, \mu \text{m}, \lambda)]^{(a/1 \, \mu \text{m})}$$
. (2)

The PSD is fit at log steps in radius, i.e., at [0.1, 0.2, 0.5, 1, 2, 5, ..., 100] μ m. Particles of the smallest sizes have emission spectra with very sharp features, and little continuum emission; particles of the largest sizes are optically thick, and emit only continuum emission. The η Corvi spectrum shows relatively strong, moderate contrast features, indicative of the presence of small (\sim 1 μ m) to medium (\sim 20 μ m)-sized grains. A power-law spectrum of particle sizes of moderate slope with $dn/da \sim a^{-3.5}$, dominated by both small and large grains, was found to be necessary to fit the *Spitzer* data.

3.5. Particle Temperature

We model the unresolved dust excess around η Corvi as a localized dust torus at a given astrocentric distance, with a unique value of temperature T for a particle of radius a and composition i (Equation (1)). Dust particle temperature is determined at the same log steps in radius used to determine the PSD. The highest temperature for the smallest 0.1 μ m particle of each species is free to vary, and is determined by the best-fit to the data; the largest, optically thick particles (100 μ m) are set to the LTE temperature, and the temperature of intermediate-sized particles is interpolated between these extremes by radiative energy balance, with a run of temperature versus particle size similar to the calculations of Lien (1990).

The T1 ejecta were, by experimental design, all highly localized at 1.51 AU from the Sun. We use this fact to *empirically* determine the effective distance of the emitting material from η Corvi. To do this, a first-cut model temperature for the smallest and hottest (0.1–1 μ m) particles for each material from our analysis is quickly determined from the strong constraints required to fit the high-contrast spectral emission features, with a rough guess for the minimum temperatures of the largest and coldest dust. These first-cut maximum temperatures are compared to the temperatures found for the (0.5–2.0 μ m) particles of the Tempel 1 ejecta (Lisse et al. 2006), using the relation

$$T_{\text{dust}} = T_{T1 \,\text{ejecta}} (L_*/L_{\text{solar}})^{1/4} (1.51 \,\text{AU}/r_*)^{1/2},$$
 (3)

where $T_{\rm dust}$ is the temperature of the smallest and hottest dust around η Corvi, $T_{T1~\rm ejecta}$ are as given in Lisse et al. (2006; \sim 340 K), L_* is the bolometric luminosity of η Corvi, = 4.9 $L_{\rm Solar}$, and r_* is the distance of the dust particle from η Corvi. Once we have r_* , we can determine $T_{\rm LTE}$ for the 100 μ m dust and interpolate using radiative balance to find the intermediate temperatures of the intermediate sizes; we then re-run our model to check our result, making minor changes in $T_{\rm dust}$ and $T_{\rm LTE}$ via iteration until we converge on an allowed solution fitting within the 95% C.L.

For this work, the hottest particles were tested from 300 to 450 K for all species except for amorphous carbon (tested from 300 to 550 K), and water ice (tested from 150–220 K). $T_{\rm LTE}$ varied from 200 to 300 K. Note that while we explicitly calculate the temperature dependent flux for each particle size and composition in Equation (1), for ease of presentation, in order to uniformly emphasize the contribution of individual materials to the observed emission across the entire 5–35 μ m wavelength range, and to facilitate comparison of the observations to laboratory emission spectra, the modeling results in this paper are presented in terms of emissivity spectra (i.e., a 390 K blackbody temperature dependence has been divided into the as-observed flux, best-fit model flux, and individual component fluxes in order to create the plotted emissivity spectra for this work).

3.6. Model Summary

Our method has limited input assumptions, uses physically plausible laboratory emission measures from randomly oriented powders rather than theoretically derived values from models of highly idealized dust, and simultaneously minimizes the number of adjustable parameters. The free parameters of the model are the relative abundance of each detected mineral species, the temperature of the smallest particle of each mineral species, and the value of the PSD at each particle size (Table 2). Best fits are found by a direct search through (composition, temperature, size distribution) phase space. To provide a statistical measure of the goodness-of-fit, we determine the 95% confidence limit given the number of degrees of freedom for a given reduced χ^2 (see Lisse et al. 2008, 2009).

The total number of free parameters in the model used to fit the IRS η Corvi spectrum is 11 relative compositional abundances + 11 hottest particle temperatures + 10 particle size abundances = 32. (Since the results of our modeling show we could describe the dust within the 95% C.L. using 8 compositional abundances + 3 different refractory dust temperatures and 1 water-ice temperature (Table 2) + 5 particle size parameters (3 blow-out + 1 overlap + 1 power-law index) in actual practice we use only 17 adjustable values. With 1764 total data points, the difference between the 2 dof estimates is not critical for the 95% C.L. determination.) Based on these values, there is a 95% chance a model with reduced χ_{ν}^2 less than 1.06 is a good predictor of the Spitzer data. Our best-fit model successfully reproduces the entire IRS spectrum and yields a small χ^2 of 1.01; the allowed 2σ range for the derived parameters was found by determining the change from the best-fit value required to increase the chi-squared value to 1.06. The range of abundances from any model inside the 95% confidence limit is narrow, typically 10% from the best-fit value. There may be some bias for fitting the long wavelength data best, as there are 14 times as many SH/LH points at 9.9–34.3 μ m than SL points at 5.2–9.9 μ m, although the strongest and most highly structured (and thus highly constraining) features lie in the 6–12 μ m range.

Our modeling has allowed us to get beyond the classical, well-known olivine-pyroxene-amorphous carbon composition to the second-order, less emissive species such as water, sulfides, PAHs, phyllosilicates, and carbonates. We are able to determine the overall amounts of the different major classes of dustforming materials (olivines, pyroxenes, sulfides, water, etc.) and the bulk elemental abundances for the most abundant atoms in these materials (H, C, O, Si, Mg, Fe, S, Ca, Al). Applying our analysis, with a series of strong "ground truth" checks of its validity, is highly diagnostic for interpreting mid-IR spectra of distant dusty systems such as YSOs, debris disks, and PNs. It is important to note, however, that while our spectral modeling techniques can provide important new information, they are also complex. While designed to be as minimalist as possible, it took us over a year to analyze η Corvi properly and in depth—had Chen et al. (2006) used our more involved modeling methods, they would still be writing their 2006 paper today.

3.7. Required Deviations From the "Deep Impact Standard Compositional Model"

As for our previous work on the unusual HD172555 spectrum (Lisse et al. 2009; Figure 3), silicas, indicative of the occurrence of high-velocity, silicate transforming impact processes were required to fit the η Corvi spectrum. High-temperature lunar species such as anorthite and basalt, and all the allotropes of

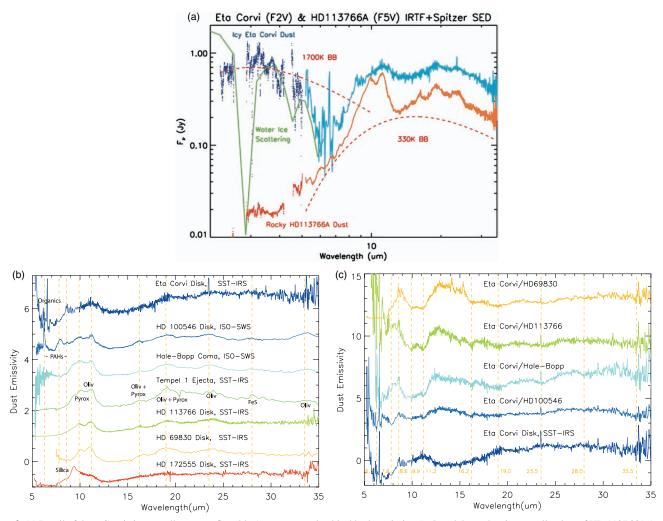


Figure 3. (a) Detail of the η Corvi circumstellar excess flux (blue), as compared to blackbody emission (red) and the rocky circumstellar dust of HD 113766A (orange; Lisse et al. 2008). The Kurucz model shown in panel (a) has been subtracted from the *Spitzer* 5–35 μm total spectrum (light blue) and the total SPeX 2–5 μm spectrum (dark blue) in order to determine the excess. The SPeX data corroborate the steep upturn in *Spitzer* flux shortward of 6 μm, and the combined spectrum is consistent with scattering of starlight by high-albedo icy dust (light green). The η Corvi scattered light excess must be from dust inside ~10 AU since the SPeX beam radius is ~6 AU, and since *HST* did not detect any extension at optical wavelengths beyond ~10 AU (M. Clampin & J. Wisniewski 2011, private communication). (b) Comparison of the mid-IR emissivity spectrum of η Corvi with the spectra of dust from: a young, organic-rich Herbig A0 star building a giant planet (HD 100546); two comets (Hale-Bopp and Tempel 1); a young F5 star building a terrestrial planet (HD 113766); a mature main-sequence star with a dense zodiacal cloud (HD 69830); and the silica-rich debris created by a hypervelocity impact in the HD 172555 system. Spectra are ordered, starting from the top, by increasing rocky content and processing of the dust. The similarity between the η Corvi and HD 100546 spectra is readily apparent. (c) Simple ratio comparison of the emissivity spectra of η Corvi, HD 100456 (a young Herbig with comets building giant planets), Comet Hale-Bopp, HD 113766 (a young F-star building a terrestrial planet from S-type asteroidal dust) and HD 69830 (a mature MS K-star with a dense zody from the recent breakup of a C-type asteroid). All three of the comparison systems contain young dust, formed in less than 15 Myr. The most primitive dust, found in the disk of HD 100546, produces the best match to the η Corvi and HD 100546 emissivity can be attributed to differences in the relative abundances of water-ice and carbon-rich compon

(A color version of this figure is available in the online journal.)

silica available in the literature (quartz, cristoblite, tridymite, amorphous silica, protosilicate, obsidian, and various tektite compositions) were thus included in our emissivity library database and studied. Even so, a linear sum of laboratory thermal infrared emission spectra did not fit the η Corvi spectrum completely in the 7–9 μ m region; i.e., no combination of emission from the Fe/Mg olivines, Ca/Fe/Mg pyroxenes, silicas, Fe/Mg sulfides, phyllosilicates, amorphous inorganic carbon, water-ice/gas, PAHs, and carbonates commonly found in circumstellar dust, or from the other ~100 astrophysically relevant species in our spectral library was able to perfectly reproduce the observed spectrum. A number of new mineral species were studied and compared to the η Corvi spectrum, in an attempt to match the unusual emission features seen at 6.7–8.6 um, in the usual range for C-C, C=C, C-H, C-N, C-O,

etc., vibrational modes. Also examined were mineral sulfates (such as gypsum, ferrosulfate, and magnesium sulfate) and oxides (including various aluminas, spinels, hibonite, magnetite, and hematite) produced by aqueous alteration of primitive solar system materials, a distinct possibility for dust in an ~ 1 Gyr old system.

We found the high S/N of the *Spitzer* data in the 7–13 μ m region to highly constrain the possible species present. As mentioned above, a good match to the *Spitzer* spectrum at the 95% confidence level (C.L.; <1.06) was found *only* in the singular case of a model spectrum which included very abundant silicates, silica, metal sulfides, and amorphous carbon, and these are the baseline "definitely detected" species we list in Table 2 and quote as the result from this paper. An even better fit which includes a mix of PAHs, fullerenes, hydrogenated

 Table 2

 Composition of the Best-fit Model^a to the Spitzer IRS η Corvi Spectrum

Species	Weighted ^b Surface Area	Density (g cm ⁻³)	M.W.	N _{moles} ^c (relative)	Model $T_{\text{max}}^{\text{d}}$ (K)	Model χ_{ν}^2 (if not included
Detections						
Olivines Forsterite (Mg ₂ SiO ₄)	0.30	3.2	140	0.69	350	11.1
Pyroxenes						
AmorphSil/pyroxene Composition (MgFeSi ₂ O ₆)	0.08	3.5	232	0.12	350	2.52
Ortho-pyroxene (Mg ₂ Si ₂ O ₆)	0.07 0.05	3.2 3.3	200 216	0.11 0.08	350 350	1.62 1.32
Diopside (CaMgSi ₂ O ₆)	0.03	3.3	210	0.08	330	1.32
Metal sulfides	0.16	4.5	0.4	0.06	250	2.21
lingerite (as Mg ₁₀ Fe ₉₀ S)	0.16	4.5	84	0.86	350	3.21
Organics						
Amorphous carbon (C)	0.14-0.20	2.5	12	2.9–4.5	500	3.44
Vater						
Vater ice (H ₂ O)	0.15	1.0	18	0.83	210	2.97
Silicas						
ektite e	0.35	2.6	62	1.5	350	33.2
Bediasite, 66% SiO ₂ , 14%Al ₂ O ₃ , 7% MgO, 6% CaO	O, 4% FeO, 2% K ₂ O,	1.5% Na ₂ O, Koe	berl 1988)			
Aarginal detections and upper limits ^e						
Silicas and silicates						
Quartz (SiO ₂)	0.06	2.6	60	0.26	350	1.07
ayalite (Fe ₂ SiO ₄)	0.02	4.3	204	0.04	350	1.04
Vater						
Vater gas (H ₂ O)	0.04	1.0	18	0.22	210	1.03
PA Hs						
$^{2}AH(C_{10}H_{14})$	0.02	1.0	<178>	0.011	N/A	1.03
					,	
Aetal sulfates eSO4	0.02	2.9	152	0.038	350	1.05
	0.02	2.9	132	0.038	330	1.03
Aetal oxides	0.00			0.000	250	4.00
Iagnetite (Fe ₃ O ₄)	0.02	5.2	232	0.022	350	1.03
ilicates						
AmorphSil/olivine composition (MgFeSiO ₄)	≤0.005	3.6	172	€0.01	350	1.01
erroSilite (Fe ₂ Si ₂ O ₆)	≤0.005	4.0	264	€0.01	350	1.01
ilicas, Si O						
Obsidian	€0.005	2.6	66	€0.02	350	1.01
75% SiO ₂ , 18% MgO, 6% Fe ₃ O ₄)						
iO gas (100% SiO)	≤0.005	N/A	44	€0.01	350	1.01
arbonates						
Magnesite (MgCO ₃)	€0.005	3.1	84	€0.02	350	1.01
Siderite (FeCO ₃)	≤0.005	3.9	116	€0.02	350	1.01

Notes

amorphous carbon (HACs) and nano-diamonds is possible, but this is also non-definitive due to the very rich, complex, and varied chemistry of carbonaceous materials, and we consider modeling these precisely, with the data in hand, beyond the scope of the current work. Better spectra of the $6-8~\mu m$ organics

region, and of the 3–4 μ m overtone will be required. We do note, however, that the presence of copious HACs and nano-diamond material, produced on Earth as the kinetic detonation product of carbonaceous materials in impact craters and industry (El Goresy et al. 1999, 2003, 2004; Ross et al. 2010) is immediately

^a Best-fit model $\chi_{\nu}^2 = 1.01$ with power-law particle size distribution $dn/da \sim a^{-3.5}$, 6.3–34.7 μ m range of fit. 95% C.L. has $\chi_{\nu}^2 = 1.06$.

^b Weight of the emissivity spectrum of each dust species required to match the η Corvi emissivity spectrum. No BB fit has been added.

^c $N_{\text{moles}}(i) \sim \text{density}(i)/\text{molecular weight}(i) * \text{normalized surface area } (i)$. Errors are $\pm 10\%$ (1σ) .

^d All temperatures are ± 10 K (1σ). Best-fit blackbody function to 6.3–34.7 μ m IRS spectrum has $T_{bb}=390$ K. LTE at $r_h=3.0$ AU from the 4.9 L_{solar} η Corvi primary =250 K. The best-fit temperature for the largest water-ice grains was found to be 170 K.

^e Marginal detections: species which appear to improve the fit by eye, but do not improve the χ_{ν}^2 value above the 95% C.L. limit. We call these out in a separate section as while they are not detected by the strict χ_{ν}^2 criterion they may be worth pursuing with higher sensitivity and resolution measurements in the future, as are fullerenes, nana-diamonds, and HACs in this system.

suggestive of an impact origin for the circumstellar η Corvi dust, assuming a very carbon-rich starting material.

4. MODELING RESULTS

4.1. Dust Composition and Mineralogy

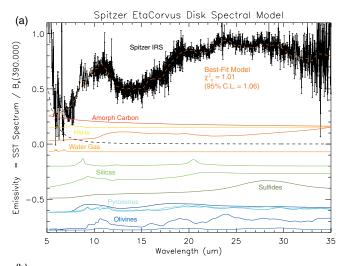
Overall η Corvi's circumstellar dust (Figure 4) appears to be rather crystalline (\sim 50% in the silicates and silica). There are abundant silicates, metal sulfides, amorphous carbon, and water ice, typically found in cometary and other primitive icy bodies. New features at 6.8–7.3 μ m, 7.6–8 μ m, and 8.5 μ m and abundant silicas are found, that can be explained by moderate shock processing of a portion of the bulk material. The evidence for PAHs and water gas, also typically found in comets, is weak, but the S/N of the spectrum in the regions containing the characteristic emission features is low. On the other hand, there is no clear evidence for the presence of any carbonates, phyllosilicates, metal sulfates, or metal oxides due to aqueous alteration, arguing against the presence of warm, reactive water in the system for any great length of time, and it has too much C and S atomic content to have been heated and lost its volatiles in an equilibrium fashion over large periods of time.

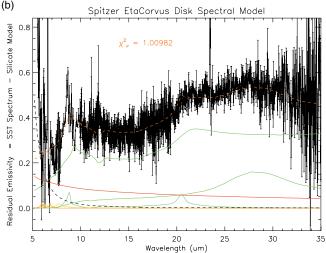
4.1.1. Silicates

As determined from their 8–13 and 16–25 μ m spectral signatures, η Corvi's circumstellar silicates appear to be relatively primitive and Mg-rich, consisting of a comet-like combination of amorphous silicate, crystalline forsterite, and crystalline ortho-pyroxene and diopside. The dust is highly crystalline, >70% by surface area, as seen for comets Hale-Bopp and Tempel 1 (Lisse et al. 2007b), and has been heavily annealed versus interstellar material (ISM). The pyroxene:olivine ratio (Figure 7) is too large for the silicaceous materials to have been modified by aqueous processing after incorporation into the parent body, as in dust derived from a carbon-rich C-type asteroid. We find a best-fit model with a spectrum \sim 45% due to silicates, of which about 2/3 are Mg-rich olivines and 1/3 are Fe-Mg-Ca-Al pyroxenes. Unlike our results on cometary systems (Lisse et al. 2007a; Reach et al. 2010; Sitko et al. 2011), amorphous olivine-like material is conspicuously lacking, and the amorphous pyroxene-like material is present only in low abundance. Through low-velocity impact processing, expected in KBOs (Farinella & Davis 1996; Stern et al. 1995; Brown et al. 2010; Brown 2010), and in the larger impact that created the dust concentration at \sim 3 AU, it is likely that much of the primordial amorphous glassy silicates (typically in 1:1 ratio with crystalline materials) has been altered to form the observed crystalline silicates (Lisse et al. 2006) and silica.

4.1.2. Silica

Unlike comets and other primitive collections of dust, η Corvi's dust shows evidence at 8–10 and 19–23 μ m for a large fractional amount of silica dust, ~30% by relative surface area and ~50% by Si atom count, mostly in a high-temperature, low-pressure quick-quenched glassy tektite-like phase. Dust in the ~12 Myr, A5V HD 172555 system showed an even larger preponderance (>50% by surface area and 70% by Si atom count) of silica, argued by Lisse et al. (2009) to have been formed during a giant hypervelocity ($v_{\text{interaction}} > 10 \text{ km s}^{-1}$) impact between two large planetesimals or planets. Silica is the kinetically favored species produced by intense, rapid heating





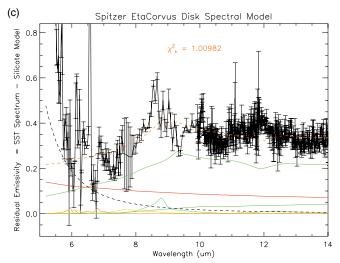


Figure 4. *Spitzer* IRS emissivity spectrum of the η Corvi circumstellar excess (black), and best-fit compositional model (orange dashed line). (a) Best-fit model components using small, solid, optically thin dust grains with ferromagnesian silicates (olivines in dark blue, pyroxenes in purple and light blue) and silica (bright green), amorphous carbon (red), metal sulfide (olive green), water-ice (dark orange) and gas (light orange), PAHs (yellow), and amorphous carbon (red). The relative contribution of each species to the total observed flux (Table 2) is given by the amplitude of each emissivity spectrum; for presentation purposes, the large fractions of forsterite and Fe-sulfide have been divided by two before plotting. (b) Residuals of the best-fit model to the *Spitzer* IRS emissivity spectrum. All of the usual silicate species have been accounted for and subtracted, as well as the water-ice contribution to the emissivity.

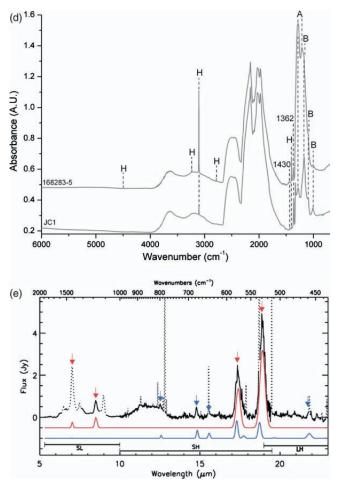
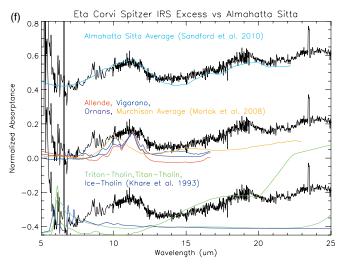


Figure 4. (Continued) The contributions of the unusual amorphous, glassy silica ("Tektite," broad green and "Quartz," narrow green spike at 8.5 and $21 \, \mu \mathrm{m}$) species can clearly be seen, as can the emissivity contributions of the more typical species such as amorphous carbon (red), water-gas (orange), and metal sulfides (olive green). (c) Same residual plot, with the 5-15 μ m region emphasized to present details of the poorly fit emission features due to C-rich species at 6–8 μ m (likely due to additional nanodiamonds, fullerenes, and volatile Tholins; see panels (d)-(f). (d) Typical IR absorption spectra of "pink" nanodiamonds from the 2010 study of Gaillou et al. The mid-IR behavior is dominated by the main diamond C-C stretch at 1331 cm⁻¹, by ppm C-N impurity vibrational features at 1430 cm⁻¹, by platelets at 1362 cm^{-1} , and by C-H stretches at 1405, 2785, 3107, 3236, and 4496 cm^{-1} . (e) Continuum subtracted and forbidden emission line removed Spitzer-IRS spectrum of PN Tc1 from 5-23 μ m, compared to fullerene emission lines (after Cami et al. 2010). Red arrows mark the wavelengths of all IR active modes for C_{60} and blue arrows those of the four strongest, isolated C_{70} , bands. The red and blue curves below the data are thermal emission models for all infrared active bands of C60 and C70 at temperatures of 330 K and 180 K, respectively. The broad plateau from 11–13 μ m is attributed to emission from SiC dust. Apparent weak emission bumps near 14.4, 16.2, 20.5, and 20.9 μ m are artifacts. The nature of the weak feature near 22.3 μm is unclear since it appears differently in both nods. (f) Comparison of the η Corvi carbon/silicate dust emissivity spectrum (i.e., with the altered silica and ephemeral water-ice components removed) vs. the transmission spectra of a Ureilite meteorite, four C-rich carbonaceous chondritic meteorites, and three Tholin spectra. Top spectra: vs. the Almahata Sitta meteorite fall of 2008 October. The agreement with the Almahata Sitta spectrum, a Ureilite, is very good, with the exception of small differences in the continuum at 12–15 μ m (most likely due to uncertainties in our water-ice modeling and/or Spitzer order matching; a similar problem is seen in the η Corvi/HD 100546 spectral ratios, Figure 3), and narrow features at 6–8 μ m likely due to additional nanodiamonds, fullerenes, and volatile Tholins. Middle spectra: η Corvi dust emissivity spectrum vs. transmission spectra from the main primitive, carbon-rich carbonaceous chondrite classes, CI, CM, and CV. The meteorite spectra are poor matches. Bottom spectra: transmission spectra of carbon- and ice-rich "Tholins," laboratory materials fabricated from mixes of icy protoplanetary disk materials exposed to UV, X-ray, ionizing radiation, and/or electrical discharges at temperatures and pressures expected for outer solar system small bodies and moons.



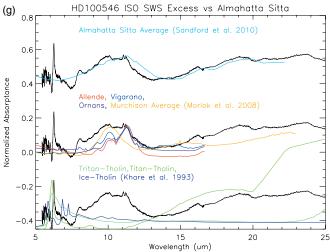


Figure 4. (Continued) The absorption features of the Tholins lie in the 6–8 μ m range, and can account for many of the unexplained features seen in the η Corvi spectrum above the continuum and the Almahata Sitta spectrum; they would also likely be relatively volatile, and thus easily destroyed, before being incorporated into the Almahata-Sitta parent body. (g) Below: same as above, except comparison of the solar system materials to the *ISO* HD 100546 circumstellar excess spectrum. As for η Corvi, the similarity to Almahata-Sitta is also strong, but mismatches exist, mainly due to the presence of strong PAH features in HD 100546 at 6–8 μ m.

and melting/vaporization of silicate-rich bodies followed by quick quenching—silica-rich materials are found in terrestrial lava flows and in the tektites and glasses found at the hypervelocity ($v_{\text{impact}} > 10 \text{ km s}^{-1}$) impact craters on the Earth and Moon (Warren 2008). The key method of detecting the silicas is that they are the only source of strong, broad IR emission features at 8–10 μ m and 20–22 μ m. The tektite standard used for comparison here, a bediasite from Texas (Koeberl 1988), represents one of the two major tektite classes found on Earth. The Tektite materials also contain minority fractions of MgO, FeO, CaO, Al₂O₃, Na₂O, and K₂O; these minor fractions do not overly affect the spectral signature compared to changes seen due to condensing the material into the different polymorphs of silica, which can easily shift the emission peaks by 0.5 μ m while also changing their shape. Because of these shifts we are able to determine that high-temperature crystalline silica phases such as cristobalite and tridymite are not present, consistent with the lack of a significant 12.6 μ m feature found for T Tauri systems rich in crystalline silica

(Sargent et al. 2006; W. J. Forrest 2008, private communication). On the other hand, it is possible that a small amount of low-temperature crystalline quartz is present as a minor species, but only just at the 95% C.L. (Table 2).

Unlike HD 172555, the η Corvi dust does not show the majority of dust to be in the silica form; there is about as much olivine and pyroxene in the mix. Models of impacts argue that melting and vaporization of two bodies will be incomplete and most concentrated near the point of contact for relative impact velocities of $1-10 \text{ km s}^{-1}$, with the efficiency of melting and conversion to silica rising rapidly at higher velocities, and becoming negligible below 1 km s⁻¹ (Grieve & Cintala 1992; Cintala & Grieve 1998), which is approximately the relative velocity expected for impact processing in the Kuiper Belt (Farinella & Davis 1996; Stern 1996). Finding approximately one-half of all η Corvi's dust in silica form argues for higher collisional interaction velocities, on the order of $5-10 \text{ km s}^{-1}$, marginally possible in an η Corvi asteroid belt at ~3 AU from the primary (~5 km s⁻¹ are the impact velocities found in our asteroid belt), and definitely possible between a KBO and a body at ~3 AU (see Section 5.4). As silica is not found in dominant abundance in interplanetary dust particles in our own solar system, nor is it obvious in the large majority of mature debris disk spectra (e.g., HD 69830: Lisse et al. 2007b; ε Eridani: Backman et al. 2009); this would appear to be good evidence that the η Corvi system currently has an unusually dynamically excited debris disk. A high-velocity impact source for the η Corvi dust is also consistent with the detection of shock-produced nano-diamonds from amorphous carbon and fullerenes from PAHs (see Section 4.1.5).

4.1.3. Phyllosilicates

No phyllosilicate spectral signatures at \sim 10 μ m, usually associated with aqueous alteration of silicate species, are detected in the η Corvi spectrum, arguing for a very primitive parent body source which never came in contact with a source of warm, reactive water. This is rather surprising given the large amount of water ice and gas detected in our spectrum, and our conclusion of a medium-sized KBO or large-sized Centaur parent body for the η Corvi dust. It is consistent with the non-detection of carbonates, sulfates, and metal oxides, also products of aqueous alteration. From a meteoritic perspective, a possible answer is that we are observing moderately shock-heated carbonaceous chondrite material from a C-type asteroid with preferential destruction of phyllosilicates and hydrous sulfates in favor of olivines, pyroxenes, and sulfides (Tomioka et al. 2007; Morlok et al. 2008, 2010), but such material contains too little carbon, no silica, and abundant magnetite compared to what we find in the η Corvi dust. We are driven to conclude instead that there was little to no free, warm water for any substantial amount of time in the parent body or bodies of the η Corvi dust, and that the body was assembled at very low temperatures where water was frozen out and unreactive, far from the η Corvi primary. This is consistent with a Kuiper Belt origin for the parent body of the dust and inconsistent with a close-in asteroidal source (see Figure 3).

4.1.4. Metal Sulfides

We detect a large abundance of metal sulfides due to strong emission at 25–35 μ m in the *Spitzer* η Corvi IRS excess spectrum, similar to what is found in cometary and HD 100546 dust and the STARDUST sample return. As for cometary systems, the major source of iron is in the Fe-sulfides (pyrrohtite, ningerite, and pentdantalite), and there is some minority iron

in the iron-bearing olivines. There is no obvious signature of the minority iron bearing carbonate species siderite (FeCO₃). We do not find evidence for Fe-oxides, and only very faint (at the few percent confidence level) evidence for Fe- or Mgsulfates, as expected in warmed icy moon-like bodies with subsurface water-rich oceans (Postberg et al. 2009). The main sulfur reservoir in the η Corvi dust is the metal sulfides. The early solar system was a strongly reducing environment, as expected for a system with > 1000 H atoms for every O atom, and evidenced by the high abundance of Fe-sulfide (sulfur was the major oxidant available in the early solar system, condensing out from S vapor at ~600 K and attacking any free Fe), but not Fe-sulfate or Fe-oxide species in primitive cometary dust (Zolensky et al. 2006; Lisse et al. 2007a). Sulfates and oxides are the normal end product of aqueous oxidative attack on sulfide materials on the terrestrial planets, but the oxidative attack on native Fe stopped at the sulfide level in the proto-solar nebula. (On Gyr timescales, silicates are converted into crystalline silica, phyllosilicates, oxides, sulfates, and carbonates on the modernday Earth via plate tectonic subduction mixing hot rock with available reactive CO2 and water, while Mars shows extensive evidence of gigyayears of aqueous alteration in its layers of oxides, sulfates, and phyllosilicates over basaltic olivine and pyroxene (B. Thompson 2010, private communication).)

The lack of sulfates and oxides in the η Corvi dust, along with the lack of obvious phyllosilicates and carbonates, also argues against substantial aqueous alteration in an oxidizing environment of the parent body. We can use the same mineral non-detections to rule out a plate-tectonic, organics-rich, aqueously altered terrestrial planet surface as the source of the observed dust, as reasonably suggested by H. Fujiwara (2009, private communication).

4.1.5. Amorphous Carbon, PAHs, and Other Carbon-bearing Species

At 5–8 μ m, amorphous carbon emission is present in our best-fit model at very high relative abundances, akin to those found for comets and HD 100546, the other carbon-rich systems we have studied to date (Lisse et al. 2006, 2007a; Figures 3–5). As there is possible uncertainty in the removal of the stellar photospheric contribution which is critical to the detection of amorphous carbon, we quote here the range for the abundance of amorphous carbon in the debris disk by allowing the photospheric model to vary between the extremes of the allowed 2σ limit of normalization. We find the amount of amorphous carbon in the circumstellar dust to be between 0.14 and 0.20 (by relative surface area), implying a significant amount, 2.9–4.5 moles (relative), or between 43% and 54% by mole fraction of the total circumstellar material.

Emission lines from carbon-bearing PAHs were detected in the 6–9 μ m region of the η Corvi spectrum. Compared to HD 100546, they are found at modest relative amplitudes, but compared to comets, at typical levels. As described in Lisse et al. (2007a), this may be due to a relative paucity of IR-fluorescence exciting UV photons emitted by the η Corvi F2V star versus the A0V primary of HD 100546. There are also new features at 6.8–7.3 μ m, a potential feature at 7.6–8 μ m, and a very strong 8.6 μ m peak that cannot be accounted for by emission from silicas or PAHs. (While PAH emission typically shows strong features at 7.7 and 8.6 μ m, these emission are coupled, and the line ratio for ionized PAHs is such that the 7.7 μ m emission is much stronger than the 8.6 μ m emission. For η Corvi we find much the reverse, a very strong contribution at 8.4–8.6 μ m and almost no feature at 7.7 μ m.) Sulfates, which have a very strong

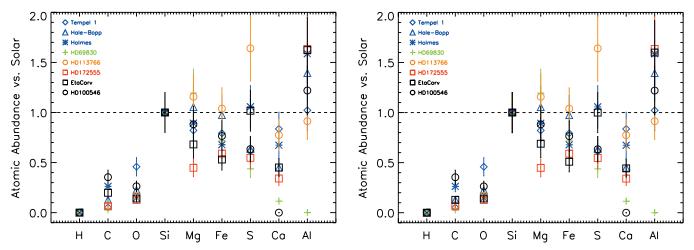


Figure 5. Derived elemental abundances for the η Corvi dust excess, relative to solar abundances, and as compared to other *Spitzer* dust spectra (Figure 3). Left: high photospheric subtraction, low amorphous carbon model abundances. Right: low photospheric subtraction, high amorphous carbon model abundances. The Si relative abundance has been set = 1.0. The major refractory species, with the exception of S and Al, are all very depleted vs. solar, quite different than what is found for cometary dust, which trends near-solar. A similar pattern was found for the young debris disk system HD 172555, with silica dominated debris formed as a result of a giant hypervelocity impact, and the Herbig disk system, HD 100546.

(A color version of this figure is available in the online journal.)

emission feature at $8.6\,\mu\text{m}$, have other emission features in the 9–20 μm range that are not seen and thus cannot be contributing significantly to the observed flux. The 6.8– $7.3\,\mu\text{m}$ feature is in the 6.5– $7.2\,\mu\text{m}$ region typical of carbonate emission, but is narrower and weaker than the typical carbonate features we have seen in cometary spectra, and the corresponding 11.2 and $14\,\mu\text{m}$ features are not found.

Instead, we note that this region is rich in vibrational emission features from organic carbon species potentially seen in our η Corvi emissivity spectrum, including HACs at 6.8 and 7.25 μ m, surface moieties on and impurity modes in nanodiamonds at 7–7.4 μ m and 8.5–9.0 μ m (Figure 4(d)), fullerene stretches at 7.1, 8.5, 12.7, 14.8, 15.7, 17.2, 18.8 μ m (Figure 4(e)), and alkane out-of -plane bending modes at 6.8 and 7.4 μ m. All of these organic sp^3 and sp^2 species are consistent with a large relative abundance of carbon-rich species created by shock heating of a primitive mix of amorphous carbon, nano-graphite, and simple hydrocarbon species (Stroud et al. 2011) or alteration of organic ices found on outer solar system bodies (e.g., tholins; J. Emery 2010, private communication, Figures 4(f) and 4(g)). Support for this finding is seen in the rare solar system Ureilite meteorites (e.g., Almahata Sitta), which show a very similar mid-IR spectrum to the warm dust (Figure 4(f)) and very high abundances of carbon and organics, especially in graphitic and nano-diamond phases and complex organics (Sandford et al. 2010; Zolensky et al. 2010), purportedly due to shock and heating of an unknown but very primitive C-rich parent body in the very early solar system. The Ureilites consist predominantly of ferromagnesian olivine and pyroxene, as well as Ca-rich pyroxene (such as diopside) in various proportions, in addition to minor elemental carbon—as found for cometary bodies (Lisse et al. 2007a; Hanner & Zolensky 2010). Note, however, that other, less carbon-rich meteorite samples, like the carbonaceous chondrites Allende, Murchison, Ornans, and Virgano (Figure 4(f)), do not match the Spitzer η Corvi spectrum well.

Determining exactly which of these carbon species is present, though, can be challenging using remote sensing, due to the richness of carbon organic chemistry; for example, a perusal of the literature on nano-diamond mid-IR absorptance spectra will

return as many different spectra as papers. (The main reason for this appears to be that the IR absorptance behavior of nano-diamonds can easily be dominated by minority impurities at the ppm level and by surface functional groups highly dependent on the chemical methods used to isolate the nanodiamonds.) For the purposes of this first results paper, because of the current uncertainty in the source of these emissions, we have chosen to leave these narrow emission features unfitted.

Regardless, the critical point is that emission in this region is only found in carbon-rich, primitive dust dominated Herbig disk and comet dust spectra, and not in any of the rocky or asteroidal parent body debris spectra dominated by Si-O bonds that we have studied to date (Figure 3). In fact, the emission lines in this region are stronger than those found in comets and most like those found in the most primitive of observed dust collections in young Herbig Ae/Be disks. Reflectance spectra of solar system KBO surfaces show that this material is also organics-rich (Barucci et al. 2005; Dalle Ore et al. 2009). A large Centaur or Kuiper Belt object (r > 100 km)could easily retain abundant primitive carbonaceous material by maintaining a combination of low formation temperature and relatively large escape velocity (e.g., the escape velocity for Enceladus, the icy moon of Saturn with roughly cometary composition and r = 235 km is ~ 220 m s⁻¹, as opposed to the $\sim 1 \text{ m s}^{-1}$ escape velocity for the 3 km radius comet 9P/Tempel 1).

4.1.6. Water Ice and Gas

Water ice at the >10% molar abundance level is found in our best-fit model (Table 2). The clear presence of water ice at $11-15~\mu m$ is somewhat surprising at first look, given that the smallest dust particles appear to be as hot as 350 K, and the average large dust particle temperature (~LTE) is 250 K, significantly above the ~200 K temperature at which water ice freely sublimates at 0 torr. Lisse et al. (2006) found the same dichotomy in refractory versus icy dust temperatures for the Tempel 1 ejecta produced by the Deep Impact experiment. Cooling by evaporative sublimation can stabilize the ice if it is isolated from the other hot dust, is "clean," and/or is present in large (>1 mm) chunks (Lien 1990).

One of the first considerations is whether this water ice is coincidentally in the beam with the warm dust at 2 AU, and arises from the same ~150 AU source as the sub-millimeter dust detected by Wyatt et al. (2005). Herschel have detected large cold dust at \sim 100–150 AU (Wyatt et al. 2005; Matthews et al. 2010, Figure 2). Water ice at this location would have temperatures \sim 35 K, however, and would be undetectable in the 5–35 μ m wavelength range of the IRS, as it is far over on the Wien law side of a 35 K blackbody, unless it is present in extraordinary quantities (Equation (1)—a situation which is ruled out by the measured SEDs Figures 2 and 3. A similar analysis was used by our group to distinguish water ice at different temperatures in the HD 113766 system (Lisse et al. 2008)). Further, Hubble Space Telescope (HST) imaging has not detected any signature of fine dust in the η Corvi Kuiper Belt (Clampin & Wisniewski 2011), so any small water ice grains, must be located within an HST PSF, i.e., inside ~ 10 AU of the primary.

Instead, we must surmise that the water-ice component in our best-fit model, at temperatures of 170-210 K, is located in the inner reaches of the η Corvi system, likely mixed in with the warm dust at \sim 3 AU, with its $T_{\rm LTE} \sim 250$ K. While surprising, this explains the strong upturn we find in the Spitzer IRS emissivity shortward of 6 μ m that cannot be fit by a Kurucz stellar emission model (Figure 4(a)), as well as the strong blue scattered light excess detected at 2 to 5 μ m by our team using R ~ 1000 spectroscopy from the NASA/IRTF SPeX instrument (Figure 3(a)). This excess is well fitted by a water-ice scattering model and demonstrates possible absorption features at 3 and $5 \,\mu$ m. It is also consistent with our group's analysis of the mid-IR spectra of cold, very ice-rich comets 17P/Holmes (Reach et al. 2010) and C/1995 O1 Hale-Bopp, and the disk of young Herbig star HD100546 (Lisse et al. 2007a). These findings all appear to be good evidence (after careful examination and maximal possible stellar photospheric removal) for abundant high albedo $(p_{\rm v} > 50\%)$ water-ice particles close into the star (i.e., inside the HST limit of ~ 10 AU and consistent with Bryden et al.'s (2009) location of all warm dust within a few AU of the primary and Smith et al.'s (2009) limit of all warm dust within 3.5 AU of the

Creation of stable water-ice particulates by an impact mechanism is plausible; the presence and survival of ejected water ice from a 10 km s⁻¹ impact on an ice-rich body was demonstrated by the Deep Impact experiment at 10.2 km s⁻¹ relative onto comet 9P/Tempel 1 in 2005 (Sunshine et al. 2006; Gicquel et al. 2011), and creation of actively sublimating large waterice particles from an icy primitive body was directly demonstrated during the recent EPOXI flyby of comet 103P/Hartley 2 (A'Hearn et al. 2011). Survival of water ice over many years is another story—Bockelee-Morvan et al. (2001) estimate the lifetime for a water-ice grain to be given by $\tau_{sublimation}$ (s) = 2.4×10^4 s * a (cm) at $r_h = 1.08$ AU from the 1 L_{\odot} Sun, assuming $\rho = 0.5$ g cm⁻³ and "dirty" ice with an ice-to-dust mass ratio $\kappa = 1$. This implies that the fine 0.1–1 cm icy dust released from a normal comet via outgassing or impact cratering (Lisse et al. 1998, 2004, 2006, 2007b) would dissipate on the order of days or less due to evaporation via stellar radiation driven sublimation. It would take a huge piece, ~10 km radius, of ice (extrapolating hugely across 6 orders of magnitude in behavior) just to survive for $\sim 10^3$ yrs, the age of the observed circumstellar dust that we estimate from the shape of the PSD in Section 4.5. We have some guidance for longterm water-ice stability from observations of evaporating and fragmenting icy comets (a = 0.3-50 km) in our solar system;

we know that the icy cometary bodies lose material upon close passage through the terrestrial habitability zone (THZ) of the Sun, from fine micron-sized dust up to meter-sized boulders, yet survive for thousands to millions of years (Lisse 2002) and are covered with dark, low albedo surface material (i.e., like the mantle on the surface of icy comets allowing the 300–400 K surface temperatures observed on comet Halley (11 km radius, lifetime >2500 yr; Krasnopolsky et al. 1987); Borrelly (2.4 m radius, lifetime >300 yr; Soderblom et al. 2004); and Tempel 1 (3 km radius, lifetime >150 yr; Groussin et al. 2007).

There is possible evidence for a water-gas detection in our model, at the \sim 5% relative abundance level, suggesting gas production by heating and sublimation of the water ice present. However, the water gas was only marginally detected in our Spitzer measurement, and we do not consider our analysis definitive on this subject, in that the IRS data becomes very noisy in the 5–7 μ m region diagnostic of water gas as well as carbonate, PAHs, amorphous carbon, and other carbonaceous materials. The presence of a weak water-gas feature, if real, would be reassuring, as it suggests some active source of water ice and sink of it via sublimation into water gas, followed by its quick dissociation (in \sim 20 hr at \sim 3 AU by the F2V primary's UV emission) into O and H atoms and finally ending in its ionization, pickup, and outsweep by the primary's stellar wind. Thus, further, deeper searches for H₂O gas, and OH and OI daughter products are warranted in η Corvi. On the other hand, we can clearly rule out the presence of large amounts of free water gas in the system.

Overall, the presence of copious amounts of circumstellar water ice argues that something must be storing these grains and releasing them continuously, e.g., large icy objects being continually ground down, or something must be working to extend the lifetimes of the grains. The former scenario is inconsistent with the lack of a strong 6 μ m water-gas emission feature in the *Spitzer* spectrum, and also implies many orders of magnitude more icy dust mass than we detect today, so it is probably more likely that the water-ice grains are very long lived. Very small grains, $\ll 0.4 \, \mu$ m, can decouple from the local radiation field and last longer; however, these grains would not emit well at wavelengths of 2–35 μ m by the same effect, and thus would have to be in huge abundance.

Another possibility is that the observed water ice is very pure, without refractory dust inclusions or mixtures, so that the absorption of incident starlight is very low and heating by insolation is miniscule. Lien (1990) calculated that this effect can extend the lifetime of water-ice particles by many orders of magnitude, finding lifetimes of 10^3 – 10^7 years for pure grains of radius 10 and 100 μ m, respectively. (The lifetime of a grain is a strong function of its purity, and it takes as little as 5% by mass of darkish refractory material to maximize the "dirtiness" of a water-ice grain and shorten its lifetime to its asymptotic minimum.) Such grains have now been reported in the Deep Impact ejecta (Gisquel et al. 2011). These pure water-ice grain lifetimes are consistent with the detection of $0.1-100 \,\mu\mathrm{m}$ particles by Spitzer that we report here and the $\sim 10^3$ yr we estimate to have elapsed since the formative collision (see Section 4.5). While it is quite possible that the long lived waterice grains we see today are a minority, "pure" leftovers of a much more massive and more ephemeral cloud of mixed ice & rock material released in an initial impact, the presence of any such highly pure ice grains has strong implications, arguing for a condensation mechanism for water from the gas phase that is independent of the solid refractory phase in an icy primitive

body, while also greatly extending the amount of time icy grains have available to be incorporated into a primitive icy body during its formation.

4.2. Elemental Abundances

The major refractory atomic species, with the exception of S and Al, are all very depleted versus solar (Figure 5). This is a pattern similar to those found for the young debris disk system HD 172555, with silica-dominated debris formed as a result of a giant hypervelocity impact, and the Herbig disk system, HD 100546. The elemental abundance pattern is in distinct contrast to the near-solar values for cometary dust in our remote sensing assays (Lisse et al. 2006, 2007b; Reach et al. 2010; Sitko et al. 2011) and from the STARDUST sample return (Brownlee et al. 2006; Hanner & Zolensky 2010). The abundance pattern similarity to the hyper-velocity created dust in the HD 172555 system argues for significant collisional processing of the η Corvi warm dust, with concomitant preferential removal of Fe, S, and Ca, and concentration of Al. A similar pattern of elemental processing is seen in melt-altered crustal material derived from the primitive upper mantle rocks of the Earth (e.g., Adam et al. 2002 and references therein).

4.3. Temperature of the Dust and Dust Location with Respect to the Primary

In previous work, long-wave infrared observations were used to reveal an extended disk around η Corvi of cold dust grains, located in a region intriguingly similar to our Sun's extended "Kuiper Belt," a zone of small bodies left over from the formation of our Solar System and the reservoir of short-period comets. Similar disks are seen around β Pictoris (Okamoto et al. 2004; Chen et al. 2007), Fomahault (Holland et al. 2003; Kalas et al. 2008), and ε Eridiani (Greaves et al. 1998; Backman et al. 2009). Wyatt et al. 2005 found η Corvi to possess a cold dust component with $T_{\rm dust} = 35 \pm 5^{\circ}$ K, as inferred from SED fits to IRAS 12–100 μ m and JCMT SCUBA 450 and 850 μ m photometry. Their images of the $850 \,\mu\mathrm{m}$ submm dust ring locate it at 150 \pm 20 AU, where $T_{\rm LTE} = 35$ K. The inner 4–100 AU region appears clear of sub-mm dust emission (c.f. Smith et al. 2008; Bryden et al. 2009; Figure 2). A second dust component was detected in IRAS photometry; self-consistent modeling of the IRAS and submillimeter photometry suggest that this population possesses a warm grain temperature $T_{\rm gr} = 370 \pm 60 \ {\rm K}$ (Wyatt et al. 2005). Detailed fits to the *Spitzer* IRS 5.5–35 μ m spectra by Chen et al. (2006) suggested that this emission was produced by amorphous olivine, crystalline olivine (forsterite) and crystalline pyroxene (ortho-enstatite) features with $T_{\rm dust} =$ 345 K and a crystalline silicate fraction of 31%, along with black body grains with a temperature $T_{\rm dust} = 120$ K.

In this work, we find the hottest small silicate grains, our best "thermometers" from the Deep Impact experiment (Section 3.5), to be at 350 ± 20 K (2σ), implying a dust location of 3.0 ± 0.3 AU (2σ) from the η Corvi F2 primary if we assume $L_* = 4.9$ $L_{\rm Solar}$. This is the equivalent of being ~ 1.3 AU from the Sun in our solar system, a bit farther out than the Earth but still within the THZ and the realm of liquid surface water on any extant planetesimal. By comparison, *Herschel* observations reported by Matthews et al. (2010) place the η Corvi cold dust at 100-200 AU and the warm dust at 1.4 AU; (however, their analysis assumes all dust is at 370 K and at LTE temperatures, ignoring the possibility of superheated dust. A similar relocation of warm dust detected in the HD 69830 system was found by

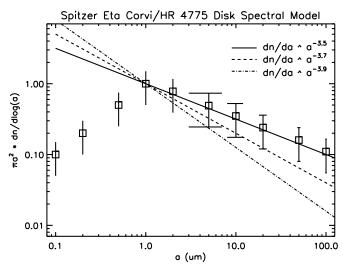


Figure 6. Derived particle size distribution for the η Corvi dust excess producing the strong silica and silicate emission features. The derived PSD is close to one in collisional equilibrium with small (<1 μ m) particles removed preferentially by radiation pressure and P-R drag. Error bars are estimated at 50% of the relative abundance at a given size.

our group—initial reports of dust at \sim 0.6 AU from the primary (Beichman et al. 2005) were updated to dust at \sim 1 AU from the primary, after allowing for super-LTE heating of small dust grains (Lisse et al. 2007b)). Smith et al. (2008, 2009), using the Very Large Telescope (VLT)/MID-Infrared Interferometric Instrument (MIDI) place the warm η Corvi dust at 0.16–3.5 AU (Figure 2(d); we note that our locating the warm dust at 3.0 \pm 0.3 AU from this work is consistent with the outer possible extent found by this group).

We are confident in our estimates of the location of the η Corvi warm dust, as our spectral analysis placed the dominant warm dust in HD 100546 at \sim 13 AU from the primary (Lisse et al. 2007a), similar to the size of the inner gap found using HST/STIS 1-D imaging by Grady et al. (2005), while comparison of recent observations of the warm dust location in HD 69830 and HD 113766A using VLT/MIDI (Smith et al. 2009) show them to be consistent with the estimated locations derived by our group using the spectral temperature method (Lisse et al. 2007b, 2008). If correct, this implies that future measurements with larger telescopes or deeper integrations may be able to resolve the η Corvi warm dust population.

A third dust reservoir, associated with the 120 K blackbody dust at \sim 12 AU, reported in Chen et al. (2006), has not been reproduced here. From our work, we do not consider the case for this dust to be conclusive, and find a different modeling outcome to be reasonable given that: (1) the re-extracted and re-calibrated IRS mid-IR spectrum for η Corvi has changed substantially (see Section 2.2); (2) we have improved over the first-order spectral models of Chen et al. (2006) with a focused in-depth model of each spectral feature, applying five more years of study of primitive body compositional mineralogy derived from analysis of the STARDUST sample return, remote sensing measurements made during the Deep Impact experiment, and thermal emission and transmission measurements of the emissivity of laboratory analogue powders; and (3) Bryden et al. (2009) find no evidence from interferometric imaging for an appreciable warm dust population outside a few AU in the η Corvi system, while Smith et al. (2009) localize the dust inside the Kuiper Belt to within 3.5 AU of the primary.

The model of Wyatt et al. (2010), invoking an eccentric ring of dust with pericenter at 0.75 AU ($T_{\rm LTE} = 500~{\rm K}$) and apocenter at 150 AU does not fit the warm dust temperatures and *Spitzer* mid-IR spectrum we examine here, unless the dust is spread out along the orbit so as to appear to have a weighted color temperature in the 250–350 K range of our best-fit model.

4.4. Particle Size Distribution and Mass of Dust

From the modeling performed in this work, we find that the best-fit model PSD is $dn/da \sim a^{-3.5 \pm 0.01}$ above 1 μ m, as expected for dust in collisional equilibrium, and falls off faster than this below $\sim 1~\mu$ m, as expected for dust particles smaller than the few micron blowout cutoff of the system (Figure 6). (Note that our empirical blowout size is slightly smaller than Wyatt et al.'s 1999 blackbody value of 4 μ m, with the difference likely due to our utilization in this work of detailed laboratory opacities for real dusty materials.) Both of these findings argue for dust that has had time to come to a steady-state equilibrium by balancing radiation forces with collisional grinding of impact fragments, i.e., dust that is more than a few tens of orbits old ($\sim 10^3~{\rm yr}$ at 5.8 AU around an 1.4 M_{\odot} star).

Integrating this PSD across particle sizes from 0.1–100 μ m, and normalizing to the total absolute fluxes measured for the circumstellar excess around η Corvi, we find a total minimum warm dust mass of $> 8.6 \times 10^{18}$ kg. This is an interesting amount of mass—larger by far than any comet ever observed in the solar system, but quite close to the mass estimated for a small- to medium-sized icy moon of the giant planets, a larger Centaur body, or a small- to medium-sized KBO (Table 3). It is also > 250times the mass of dust in our current zodiacal cloud, assuming the cloud is the equivalent of one 15 km radius asteroid of 2.5 g cm⁻³ density. We note that there is nothing special about a largest particle size of 100 μ m, other than it being the largest particle easily measured by Spitzer; it is highly plausible that fragments upward of 100 m exist, which would imply 1000 times more total mass, or $\sim 9 \times 10^{21}$ kg of warm dust, equivalent to the mass found in the largest KBOs of the solar system.

These results can be usefully compared to estimates derived for the extended $T \sim 35$ K cold dust component of the η Corvi disk. The fractional luminosity of this component is f = $L_{\rm IR}/L_* = 3 \times 10^{-5}$ and the inferred dust mass assuming an opacity of $k_{850 \mu m} = 0.17 \text{ m}^2 \text{ kg}^{-1}$ (Wyatt et al. 2003 and references therein) is 0.04 M_{Earth} for particles of 0.1–1000 μ m size. This is roughly 2.4×10^{23} kg, or a factor of 3×10^4 more mass than we find here for the η Corvi warm dust; it is also about the amount we would expect from a simple scaling of the two dust SEDs for η Corvi that we see in Figure 2(a)—each of roughly the same amplitude in flux but varying by a factor of 10 in color temperature. (Assuming flux $\sim \sigma T^3$, we would expect there to be about 10^3 times more emitting surface area and 3 \times 10⁴ times more mass in the cold dust reservoir than in the warm one). It is compelling to note that it would take only $\sim 1/30,000$ of the mass of the observed η Corvi Kuiper Belt to produce the warm dust detected—dynamical stirring of the system's Kuiper Belt should perturb icy planetesimals onto many different orbits, and it would take only a very small fraction, or even just one, of the scattered planetesimals to provide the observed warm dust.

Using a simple model (with collisional lifetimes of planetesimals computed using a model for the outcome of different sized collisions, and assuming a size distribution appropriate for material in a collisional cascade scaled to the surface area of dust in that distribution through a fit to the SED of the disk emission), Wyatt et al. (2005) inferred from the system age of 1 Gyr that

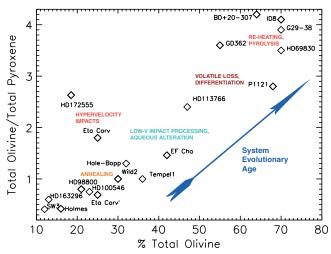


Figure 7. Silicate mineralogy for η Corvi vs. that found in five comet systems (SW3B/C, Sitko et al. 2011; Hale-Bopp, Lisse et al. 2007a; Holmes, Reach et al. 2010; Tempel 1, Lisse et al. 2006; and Wild 2, Zolensky et al. 2007, 2008), the primitive YSO disk systems HD 100546 (Lisse et al. 2007a) and HD 163296; the primitive dust found around HD 98800B; the crystalline, Stype asteroid material in the \sim 10 Myr old F5V terrestrial planet forming system HD 113766 (Lisse et al. 2008); the hypervelocity impact debris created in the $12\,\mathrm{Myr}$ HD 172555 system; the mature asteroidal debris belt system HD 69830 (dominated by P/D outer asteroid dust; Lisse et al. 2007b) and the similarly rocky material found in the hyper-dusty, solar aged F-star system BD + 20-307 (Weinberger et al. 2011); and the ancient debris disk of white dwarfs G29-38 (Reach et al. 2009) and GD362 (Jura et al. 2007). The general trend observed is that the relative pyroxene content is high for the most primitive material (i.e., YSOs), and low for the most processed (i.e., white dwarfs). Young systems with material altered by high-velocity impact processing, such as HD 172555 and η Corvi, lie above and to the left of the trend line. Note, however, that the η Corvi point is roughly half-way between the aggregate trend line and the location of the strongly altered HD 17255 material, consistent with partial transformation of roughly 50% of the η Corvi silicates into silica (see the text). Another point (η Corvi') has been included, to demonstrate where the η Corvi material would map to if all the observed silica were derived from the more fragile pyroxene silicate—right next to the location of the best spectral match system HD 100546 (Figure 3), a 10-15 Myr Herbig star with an evaporating and aggregating thick proto-planetary disk of gas and dust. This suggests that the η Corvi parent body must have formed very early and remained unaltered until a recent high-velocity collision released its material.

(A color version of this figure is available in the online journal.)

the collisional cascade in this system starts with planetesimals a few kilometers in size, implying an total mass of 20 $M_{\rm Earth}$ in planetesimals in the ring at 150 AU. This is similar to their inferred mass for the collisional cascade of the disk around the star Fomalhaut at age \sim 200 Myr (Wyatt & Dent 2002).

In a related study using a more detailed SED model incorporating realistic grain properties, Sheret et al. 2004 found that the cold dust SED could be fit with a dust ring at 150 AU and a collisional cascade dust size distribution, but one with an additional imposed cut-off for grains smaller than $a_{\min} = 30 \ \mu \text{m}$ rather than at the $a_{\min} = 4 \mu \text{m}$ expected from a simple blackbody radiation pressure blow-out calculation (Wyatt et al. 1999). Grains in the size range of 4–30 μ m must be absent because they are too hot (\gg 35 K) at this distance from the star to explain the shape of the SED, which would have stronger emission at 25 and 60 μ m if these grains were present. Possible reasons for the absence of small grains, also seen in the spectrum of ε Eridani, were discussed in Sheret et al. (2004). These include the possibility that the 4–30 μ m grains in the outer disk of η Corvi are destroyed in collisions with $< 4 \mu m$ grains which are in the process of being blown out of the inner regions by radiation pressure (Krivova et al. 2001; Grigorieva et al. 2007; Czechowski & Mann 2007). We also note that a dearth of small

 Table 3

 Derived Total Masses (in beam) for Dusty Disk Objects Observed by ISO/Spitzer and Selected Relevant Solar System Objects

Object	Observer Distance ^a (pc/AU)	Mean Temperature ^b (K)	Equivalent Radius ^c (km)	19 μm Flux ^d (Jy)	Approximate Mass ^e (kg)
Earth		282	6380		6×10^{24}
Mars	1.5 AU	228	3400		6×10^{23}
HD 113766 (F3/F5)	130.9 pc	440	≥3000 (300)	1.85	$\geqslant 3 \times 10^{23} \ (7 \times 10^{20})$
ID8 (G8)	600.8 pc	900	≥3000 (670)	0.011	$\geqslant 3 \times 10^{23} \ (3 \times 10^{21})$
Moon	0.0026 AU	282	1740		7×10^{22}
HD 172555 (A5)	29 pc	335	≥830 (440)	0.90	10^{22} – to 10^{23}
η Corvi (F2) Cold Dust	18 pc	\sim 35	≥1600		\geqslant 6 × 10 ²²
KBO Pluto	40 AU	45	1180		1×10^{22}
HD 100546 (Be9V)	103.4 pc	250/135	≥910	203	$\geqslant 1 \times 10^{22}$
Asteroid belt	0.1–5.0 AU	Variable			3×10^{21}
KBO Orcus	30-45 AU	42-52	300		6×10^{20}
Earth's oceans		282	6380		6×10^{20}
Enceladus	10.5 AU	75–135 K	252		1×10^{20}
Miranda		19.2 AU	~65	235	7×10^{19}
η Corvi (F2) Warm Dust	18.2 pc	400	≥140		\geqslant 9 × 10 ²¹ (9 × 10 ¹⁸)
KBO 1996 TO66	38–48 AU	41–46	~200		$\sim 4 \times 10^{19}$
Centaur Chiron	9-19 AU	65–95	~120		$\sim 1 \times 10^{19}$
HD 69830 (K0)	12.6 pc	340	≥60 (30)	0.11	$\geq 2 \times 10^{18} (3 \times 10^{17})$
Zody cloud	0.1–4.0 AU	260			4×10^{16}
Asteroid	0.1-5.0 AU	Variable	1-500		10^{13} to 10^{21}
Comet nucleus	0.1-10 AU	Variable	0.1-50		10^{12} to 10^{15}
Hale-Bopp coma	3.0 AU	200		144	2×10^{9}
Tempel 1 ejecta	1.51 AU	340		3.8	1×10^{6}

Notes.

grains is expected in the model in which a clumpy structure is formed by planet migration (Wyatt 2003, 2006; Figure 3). Both of these results are consistent with the PSD we find in this work for the warm dust in η Corvi (Figure 6).

4.5. Timescale for the η Corvi Dust

The best-fit PSD for the η Corvi dust has structure in it due to the interplay of stellar radiation, stellar gravity, and dust-dust collisions. This structure can be used to estimate the dust's minimum age. For example, the timescale for dust to be removed via radiation pressure and P-R drag (the so-called blow-out time) at 3 AU is essentially the time it takes for dust to complete an orbit—i.e., the dynamical time. For the warm dust, this is on the order of few years at 3 AU around an F2V star, and warm dust less than a few microns in radius is quickly removed from the system within 3-6 yr after its formation—so that any submicron dust we see today has been re-supplied via collisional grinding of the initial impact fragments (see below). We can also use the radiative timescale line of reasoning to "date" the cold dust in the Kuiper Belt. M. Clampin & J. Wisniewski (2011, private communication) report that extended emission around η Corvi was not seen in the optical by HST, implying that the extant Kuiper Belt dust detected by SCUBA and Herschel (Figures 2(b) and 2(c)) must be large and also old, in that young fresh dust would have a detectable small particle component. Thus, the Kuiper Belt collisions are not very recent, i.e., they have to have occurred at least more than a blowout dynamical time ago, >1000 yr at 150 AU.

The timescale for dust to reach the collisional steady-state found for η Corvi (whereby large particles grind down by collisions to create small ones) is their collisional lifetime. The time to reach a collisional steady-state depends on the local optical depth but also on the maximum particle size of the population. Collisional steady-state is reached first at the smallest sizes (because they contain most of the geometrical cross section) and then works its way up the size distribution (Wyatt et al. 2011). If we make the fiducial assumption that all of the 9×10^{18} kg of warm dust is distributed in an annulus 1 AU wide centered around 3 AU, and distributed in 1 μ m to 100 μ m particles following the best-fit $a^{-3.5}$ power law, we find a corresponding vertical optical depth of σ ~ 0.0015 and an approximate collisional timescale of $\tau_{\rm orb}/$ $12\sigma \sim 60\tau_{\rm orb}$. Conservatively then, ~ 100 orbital timescales or ~ 1000 yr is needed to reach a collisional steady-state for the detected micron-sized grains surviving blowout. This timescale is consistent with the radiative lifetime estimate for the cold Kuiper Belt dust formation derived above, implying that whatever formed the two dust belts in η Corvi happened over 1000 years before the Spitzer observations of the system.

5. DISCUSSION

5.1. Nature of the Warm Dust

As stated in Section 4, the best-fit model for the η Corvi warm dust contains materials typical of primitive cometary dust, i.e., Fe/Mg olivines, Ca/Fe/Mg pyroxenes, silicas, Fe/Mg sulfides,

^a Distance from observer to object.

^b Mean temperature of thermally emitting surface.

^c Equivalent radius of solid body of 2.5 g cm⁻³.

^d System or disk-averaged flux.

^e Lower limits are conservative, assuming dust particles of size of 0.1–100 μ m (as detected by *Spitzer*, in parentheses), or 0.1 μ m–100m (extrapolated using the best-fit power-law PSD), ignoring optical thickness effects. For HD 172555, we have included the mass of SiO gas and large particle rubble in the estimate. For η Corvi (in bold), we quote the directly observed (by remote sensing) 0.1–100 μ m mass in the abstract and use this quantity for determination of the minimum mass delivered.

amorphous inorganic carbon, water ice, and PAHs. Abundant silica and features suggesting the presence of carbon-rich material similar to nano-diamonds, fullerenes, and HACs, produced in collisions with V > 5 km s⁻¹, are also present. The dust appears to be very crystalline, as seen for many comets, and especially crystalline in the silicates. The temperature of the hottest non-carbon dust particles, <1 μ m in size, is ~350 K, placing the dust at 3.0 \pm 0.3 AU in the η Corvi system, or at the equivalent of ~ 1.3 AU in our solar system, near the outer edge of the solar system's THZ. The size distribution for the dust trends as $dn/da \sim a^{-3.5}$ for dust of radius above 1 μ m, as expected for dust in collisional equilibrium, and falls off faster than this below 1 μ m, as expected for dust smaller than the blowout cutoff of the system, implying dust in steady-state equilibrium and in its present location for over 1 kyr. The total mass of 0.1–100 μ m dust is at least 9 \times 10¹⁸ kg, equivalent to a 126 km radius, 1.0 g cm⁻³ non-porous icy body (medium to large Centaur, medium-sized KBO) or 172 km radius, 0.4 g cm⁻³ porous icy (gigantic and unknown in the solar system) comet-like body.

Important constraints on the nature of the η Corvi warm dust can also be obtained using the basic debris disk model of Wyatt et al. (2007). When applied to the η Corvi system, the results show that there is much too much warm circumstellar dust for an \sim 1 Gyr old system, and we can rule out a self-stirred or massive disk. This result is in qualitative agreement with the statistical argument presented in Section 1, where we noted that the η Corvi excess (over the photosphere) flux is $\sim 1000 \times$ brighter at 24 μ m than any other known system at \sim 1 Gyr. We must then invoke a stochastic collision scenario to explain the observed warm dust. Wyatt et al.'s (2005, 2007) studies of the η Corvi's cold dust came to a similar conclusion, with the exception that it is not one, but many collisions that are occurring, and that there is likely something dynamically perturbing the system's Kuiper Belt. From the lack of small cold Kuiper Belt dust (M. Clampin & J. Wisniewski 2011, private communication), we can infer that the dynamical time for collisions in the active and stirred up Kuiper Belt is longer than 1000 yr (Section 4.5), consistent with the dynamical age of $\sim 10^3$ yr for the warm dust at ~ 3 AU inferred from its PSD.

5.2. Comparison to Spectral Studies of Other Bright Dusty Disk Systems

With respect to other relatively mature systems of similar (\sim 1 Gyr) age, η Corvi is approximately 1000 times too bright at 24 μ m. Why? Our recent spectral modeling studies of other bright, dust-rich circumstellar systems can help guide our reasoning and narrow the possibilities.

Observations of the HD 113766 high-IR excess system (Lisse et al. 2008) found a huge amount of dust, at least a Mars' mass worth, closely resembling the inferred makeup of the common S-type asteroids, and composed of a "normal" mix of olivine and pyroxene and metal sulfides. The dust appears to be created by impact and collisional processes at low velocities in a dense primordial asteroid belt most likely undergoing planetary accretion—there is <1% abundance of silica in the dust. While the compositional mix of η Corvi and HD 113766 do have some general similarities in the silicate components (Figure 3), the warm η Corvi circumstellar dust has much more amorphous carbon and strong features in the 6–8 μ m range (indicative of C-rich species, silica, water ice, and possibly even ferrous sulfate) to be derived from S-type asteroidal material. A similar contrast is found between the η Corvi circumstellar material and

the "normal" S-type asteroidal debris disk found in the hyperdusty solar aged system BD + 20–307 (Weinberger et al. 2011).

Study of the HD 172555 circumstellar material (Lisse et al. 2009) finds a high preponderance of fine amorphous silica species (>45% by surface area, 67% by Si atom count), SiO gas, and large pieces of blackbody dust (likely impact rubble), at least a Pluto's worth of dust mass, and a very non-solar composition, indicative of a hypervelocity impact between rocky bodies. Four more young "silica systems" (HD 23514, HD 145263, HD 15407A, and HD 131488; Rhee et al. 2008; Lisse et al. 2010; Melis et al. 2010) have been identified by our group via spectral modeling as containing appreciable silica, confirming their importance. While η Corvi's dust does have amorphous silica in its makeup, it is not the single most dominant species, nor is there any evidence for SiO gas due to volatilized rock. There are clear silicate emission features at 20–35 μ m in η Corvi's excess spectrum, so that warm, large blackbody grains are not dominant by surface area. We do have to explain the presence of abundant, but not dominant, amorphous silica in the η Corvi warm dust compositional mix. An impact at moderate velocity (5–10 km s⁻¹) of a primitive Kuiper Belt object containing a dispersed mixture of silicate dust in an icy matrix onto a rocky body would provide enough specific energy per kilogram near the point of impact to melt and vaporize silicates, but would not efficiently convert all silicates in either body; higher relative impact speeds of $> 10 \text{ km s}^{-1}$ are required to do this (Lisse et al. 2009 and references therein). A moderate 5–10 km s⁻¹ range of relative impact velocities would rule out direct transmission of a body on a highly eccentric, non-aligned orbit from the η Corvi Kuiper Belt to ~3 AU in the THZ ($v_{\text{impact}} \sim 50 \text{ km s}^{-1}$; Wyatt et al. 2010). It also rules out any impacts onto a body larger than the Earth ($v_{\text{escape}} = 11 \text{ km s}^{-1}$). We note, however, that the upper velocity bound for this interaction could increase for very high relative abundances of water and water ice in the Kuiper Belt object, as they can act as thermal buffers absorbing the impact energy (J. Melosh 2010, private communication).

Examination of the 12 pc distant, 2-5 Gyr old HD 69830 system shows a high preponderance of olivine-rich dust, and no evidence for volatile material or silica of any type, 10^{18} – 10^{19} kg total mass, and a decidedly non-solar elemental abundance, implying a rocky, processed asteroidal source for the material disrupted at a low relative velocity ($<3 \text{ km sec}^{-1}$; Lisse et al. 2007b; Beichman et al. 2005, 2011). n Corvi's circumstellar matter has about equal proportions olivine, pyroxene, and silica, abundant carbon-rich material, at least a 200 km radius asteroid's mass, and roughly solar composition in its non-silica refractories, implying a very different, much larger parent body than for the HD 69830 system. Similar to the measurements of the HD 69830 system, observations of the distant, \sim 100 Myr old ID8 and P1121 systems (N. Gorlova et al. 2012, in preparation) find a large amount of dust, about the same as detected around η Corvi, but composed of a mix of olivine and pyroxene, amorphous carbon, phyllosilicates, and metal oxide species, again as expected for debris created by disrupting a C-type asteroid (30%-40% of all asteroids in our solar system's main belt) or shock heating carbonaceous chondrite meteoritic material (Tomioka et al. 2007). C-type asteroid material, while relatively primitive versus S-type asteroid matter, has still undergone volatile depletion and extensive aqueous alteration compared to cometary or primordial nebula material. The ID8/ P1121 material is silica-poor, <1% abundance, indicating dust release by impact and collisional processes at low velocities. η Corvi does not have the amorphous pyroxene, phyllosilicates,

or iron oxides of these debris disk systems, while evincing much more amorphous carbon, water ice, and silica, and strong features in the 6-8 μ m range indicative of carbon-rich species.

The flux of the η Corvi excess most closely matches the spectra of primitive water- and carbon-rich material found in solar system KBOs and the \sim 10 Myr old HD 100546 circumstellar disk material (Figure 3(c)). The η Corvi warm dust also shows evidence for much more silica, another tracer of impact processing, with \sim 50% of all Si atoms in silicas. While somewhat similar in spectral signature to the primitive material released from comets and measured by ISO and Spitzer (Lisse et al. 2006, 2007b; Reach et al. 2010; Sitko et al. 2011), including features in the 6–8 μ m range due to water, PAHs, and organics, these features are much stronger in η Corvi and HD 100546 than in comets; comets also do not show evidence for silica, down to the <5% abundance level (Lisse et al. 2007b; Sargent et al. 2009). Solar system KBO material is carbon-rich (Barucci et al. 2005; Dalle Ore et al. 2009) and impact processed (Farinella & Davis 1996; Stern 1996; Brown et al. 2010; Brown 2010). On the other hand, η Corvi's flux is somewhat weaker in the PAH lines than HD 100546's (although this is most likely an excitation effect; see Lisse et al. 2007a) and the η Corvi dust shows evidence for less amorphous silicate and phyllosilicate material, suggesting a drier, and potentially more collisionally dominated, processing history for the KBOs forming at ~150 AU from the F2V primary than the HD 100546 circumstellar dust at \sim 13 AU from its A0V primary.

5.2.1. Parent Body Candidates

The parent body of the dust detected around η Corvi is a bit of a puzzle, but we have some clues. Without any other evidence, the age of the system alone would lend us to infer from analogous events in our own solar system that the production mechanism for the new dust is either a stochastic random collision between asteroidal bodies, a massive comet outburst, or impacts during an LHB event. From the presence of strong 5–8 μ m emission features, non-silica refractory near-solar elemental abundance, high water abundance, and approximately 1:1 ratio of olivine to pyroxene dust, we can quickly rule out an asteroidal parent body (Figures 3 and 7); the observed dust is too primitive and carbon- and ice-rich to have been differentiated and processed much, as the material in most asteroids has been.

We can also rule out the case of small parent cometary bodies. Ruling out a cometary parent body is somewhat harder to do than for asteroids; while the spectral match is relatively poor (Figure 3), the η Corvi dust is similarly primitive (Figure 7) in the majority silicates, which tend to dominate the mid-IR emission spectra. But in fact it is too primitive for cometary dust, in that it is super organics and carbonaceous species rich, having retained many species that small cometary bodies cannot gravitationally bind (e.g., the deviation of HCNO species from solar abundance in comets (Lisse et al. 2007a) and CI chondrites like Orgueil (Lodders 2003).) The mass of warm dust observed, at least 9×10^{18} kg, is 3–4 orders of magnitude more than that found in even the largest solar system comet presently known, C/1995 O1 Hale-Bopp.

The most likely storage mechanisms we know for large amounts of such primitive material in the solar system would be inside a large ($\geq 100 \text{ km}$ radius) icy body kept at low temperature throughout its lifetime in the outer solar system—i.e., a KBO. The similarity between the HD 100546 and the KBO-derived η Corvi spectra (Figure 3) is then no accident—both contain large amounts of primitive material found in primordial stellar

disks near the end of the disk lifetimes at $5-10\,\mathrm{Myr}$ age. The mass of warm dust observed, at least $9\times10^{18}\,\mathrm{kg}$, is very comfortably about the same amount of mass as that found in the larger Centaur bodies, smaller KBOs, or the medium-sized moons of the outer giant planets.

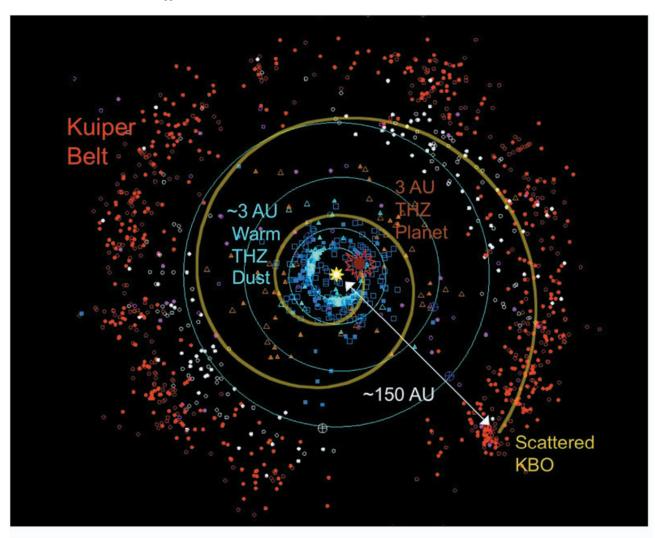
More clues are available from the cold dust disk present in the η Corvi system and current models of Kuiper Belt evolution. Assuming a collisional cascade in this system starting with planetesimals a few kilometers in size, Wyatt et al. (2005) infer from the system age of $\sim 1 \, \text{Gyr}$ a total mass of 20 M_{Earth} in planetesimals in the belt at 150 AU. This is similar to the mass inferred for the collisional cascade of the disk around the young Herbig Ae star HD 100546 of age ∼10 Myr (van Den Ancker et al. 1997; Weinberger et al. 2003), and for Fomalhaut at age \sim 200 Myr (Wyatt & Dent 2002; Table 3). If we compare to our own solar system, $20 M_{\text{Earth}}$ is also similar to the estimated primordial mass of the Kuiper Belt, but approximately 2 orders of magnitude larger than its calculated present-day mass—on the order of 99% of it has been removed. The presence of vast amounts of large, cold Kuiper Belt dust in η Corvi at \sim 1 Gyr, corresponding to $\sim 0.04~M_{\rm Earth}$ yet without a corresponding extended P-R drag induced inward disk, argues for recent collisional formation of the dust at \sim 150 AU. Such continuous dust production will be more efficient in a dynamically excited and perturbed Kuiper Belt, where collisions will be both more frequent and more violent. In such a perturbed belt, the scattering of objects into the inner regions of the system would also be frequent. To produce the observed warm dust in the η Corvi system, all that is required is that one object on the order of $10^{-6} M_{\text{Earth}}$ be scattered into the inner few AU of the system $\sim 10^3$ yr ago where it was disrupted by a collision with a planetary-sized object. The same collision, if it occurred at moderate velocities, would transform a partial fraction of silicates into silicas (Figure 4), create a non-solar elemental abundance pattern (Figure 5), and an olivine:pyroxene ratio off the normal trend line found for dusty disk systems (Figure 7).

We note, however, that while we have focused on one large impact event as the simplest plausible explanation for the warm icy primitive dust and have written this paper as such, the impact of multiple smaller KBO bodies, of total equivalent mass greater than or equal to a 170 km radius, 0.4 g cm⁻³ density body, could also have caused what we observe, as long as the bodies are large enough (\geqslant 10 km) to produce long-lived km-sizesd ice-rich fragments and abundant μ m- to mm-sized silica dust. It is highly likely that if 1 KBO was perturbed into the THZ, many will have been, and the numerical odds for scattering many small bodies vs. 1 large body are large. The reader should not by any means understand that the warm dust source was constrained to just 1 KBO source body—just, for simplicity's sake, our arguments presented here.

As a final note, we estimate the other extreme of a "comet shower," whereby all the observed dust mass is created either by outgassing during a passage by the η Corvi primary of a "typical" 2 km radius Jupiter Family Comet or by total disintegration of said comet. Our inner solar system is currently filled with 10^2 to 10^3 of these objects. The comet sublimation scenario would require at least $\sim 10^9$ comets (Lisse 2002), while the comet disintegration scenario would require at least $\sim 10^5$ comets to produce the observed dust (Table 3).

5.2.2. Ureilites: Local Evidence for KBO Impacts

The closest spectral match we have found for known solar system material to the *Spitzer* η Corvi dust excess spectrum is



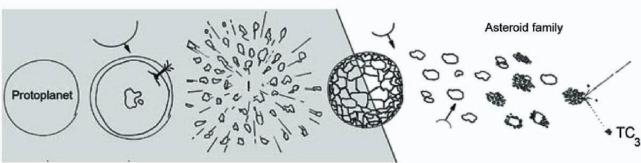


Figure 8. Left: schematic representation of the best-fit scenario for producing the observed warm dust in the η Corvi system: over many Myr, a medium-sized (100–200 km radius) KBO was scattered onto an in-spiraling orbit crossing into the inner reaches of the system, where it intersected the orbit of a planetary-sized rocky body located in the THZ, at ~3 AU. Much of the resulting debris was left in near-primary orbit at ~3 AU, where it continues to grind down. The dynamical process causing the KBO scattering continues to stir up collisions in the system's Kuiper Belt, producing cold dust there as well. Right: Cartoon summarizing the current understanding of the origin and evolution of the ureilite parent body (after Jenniskens et al. 2010, pp. 1593): "From left to right: The Ureilite Parent Body protoplanet underwent partial melting and melt-extraction before a catastrophic disruption occurred that created 10.100 m-sized fragments. The fragments reassembled and migrated to the current position in the asteroid belt; in more recent times, a collision broke the protoplanet and created an asteroid family. The daughter asteroids and fragments underwent size reduction to centimeter-size scale in multiple collisions, each time followed by a process of reaccretion into asteroids, during which chondritic material became mixed in with the ureilitic material. More recently, a small asteroid collided with the parent asteroid of 2008 TC3 and released the 3 m object, now exposed to cosmic rays. The small asteroid evolved into a mean-motion resonance and was perturbed into an Earth-crossing orbit, from which it impacted Earth and was recovered." The scenario we suggest from the present work is exactly the same, with the exception that the catastrophic disruption was caused by a primitive, water ice- and carbon-rich KBO, not an asteroid.

the rare Ureilite meteorite type—and the match is quite good. In Figure 4(f), we compare the silica- and water-ice-removed *Spitzer* spectrum to the average transmission spectrum measured for the Ureilite meteorite fall of 2008 at Almahata Sitta in the Sudan (Sandford et al. 2010). Ureilites contain the Mg-rich

olivine, Ca-poor pyroxene, metal sulfides, carbon-rich matrix, nano-diamonds (in fact, we were led to look at the Ureilites as a match because of their high nano-diamond content), and a little of the silica we find in the η Corvi dust. These meteorites are thought to be derived from an ultra-primitive,

carbon-rich precursor that has undergone a complex history of shock, disruption, collisional grinding, and re-accretion. According to Jenniskens et al. (2010; also see Figure 8): "The textures, mineralogy, and depleted trace element composition of Ureilites suggest an origin in a partially melted (basalt-depleted) asteroidal mantle of a carbon-rich protoplanet, the size of which is debated (Wilson et al. 2008). At the end of the igneous period, when some melt was still present, the UPB (Ureilite Parent Body) experienced a giant collision that shattered the mantle into 10-100 m sized pieces (Herrin et al. 2010) and extracted the rest of the melt rapidly... Most workers agree that after the giant collision, the fragments of the UPB reassembled into a jumbled state, possibly around the remnant of the original body. That body was subsequently hit to produce a family of daughter asteroids, a process that was repeated more than once over the history of the solar system, given the collisional evolution needed to get from approximately 10 m sized UPB fragments to some of the finer grained clasts found. . . Based on the presence of nonureilitic material in Almahata Sitta, material originating from different parent bodies must have become mixed in." (pp. 1593). Studies of Ureilite meteorites consistently show evidence for both a primitive silicate mineral phase rich in carbonaceous materials mixed with differentiated and dry igneous phases (Goodrich 1992 and references therein) as well as formation under significant CO/CO2 partial pressure, exactly what we would expect for a moderate to high (5-10 km s⁻¹) impact between an icy, carbon-rich outer solar system primitive body and a rocky, dry inner planetesimal/planet.

Thus, there is good evidence in our solar system for material similar to that which we observe orbiting around η Corvi, material likely produced by the collision between two bodies, a KBO and an inner system rocky body. As such, it should be sourced by inputs from each of these bodies, and we expect the \sim 60% of total mass in the non-silica dust is derived from relatively unaltered material from each of them, stored in original fragments and post-impact re-accretion rubble piles. The similarity between the η Corvi and the $\sim 10 \,\mathrm{Myr}$ old HD 100546 excess emissivity spectra argues that the bulk of the non-silica η Corvi dust, >75%, is derived from the incoming KBO. Whether this material was shed prior, during, or as a result of the collision is not clear, although its localization near 3 AU implies that it could not have been shed much outside of this distance. Ureilite studies argue, though, that some (the minority, we estimate $\leq 20\%$; see Figures 4(f) and 4(g)) of the meteoritic silicates and carbonaceous material, and thus by inference, $\leq 20\%$ of the η Corvi silicates and carbonaceous dust, comes from the impactee.

By contrast, the $\sim 30\%$ (by surface area; 50% by molar weight of Si) of the η Corvi dust which is in the form of silica material must be formed in an impact at high temperatures and velocities. Silica is not found in abundance in comets, Ureilite meteorites, or other early solar system materials. Since it is not primordial but is instead produced in high-velocity impacts, we believe that it is scarce because silica is not easily incorporated into any reaccreted post-impact bodies; formed at high-velocity it escapes re-accretion into the local gravity wells and is instead blown out of the system by radiation pressure or absorbed into the star as fine dust after orbital P-R drag decay (see Section 4.5). Does it come from the impactor or impactee? Preliminary modeling of the many possible impact scenarios and outcomes suggests that the large majority of material ejected in a two-body collision at km s⁻¹ interaction velocities derives from the impactor if the masses of the two bodies are in the ratio $M_{\rm impactee}/M_{\rm impactor} >$

100 or more. Thus, the silica *and* silicates should be impactor-derived in the most likely cases, i.e., for an impact between a medium-sized KBO on the order of 200 km in radius (or many, many smaller KBOs of equivalent total mass) and a planetesimal or planet of radius 1000 km or greater (O'Keefe & Ahrens 1982, 1985; Melosh & Tonks 1993; Benz et al. 2007; Marinova et al. 2011), given the $>9 \times 10^{18}$ kg of dust mass present found in this work, and assuming $\le 20\%$ efficiency of ejecting material from the impacts between two large bodies (O'Keefe & Ahrens 1982; Benz et al. 2007; Marinova et al. 2011).

In the more improbable other limiting case of an \sim 200 km radius KBO impacting a roughly equivalent ~200 km radius asteroid orbiting η Corvi, it is possible that more, up to 50%, of the warm, \sim 3 AU circumstellar material was sourced by the impactee. This fraction should be considered a very conservative upper limit as it is based on models of impacts assuming both bodies were of equal size and strength, no impactee atmosphere was involved, and no water-ice sublimation thermal buffering. (As the impactor becomes weaker, the impactee atmosphere more dense, or the impactor more ice-rich, the fraction of ejecta from the impactor rises.) For example, a typically water-rich KBO impactor (water-ice/silicates \sim 1) will lose much of its collisional excitation energy via water evaporation, rather than silicate transformation, essentially buffering and protecting its silicates. It will also be more prone to fragmentation, breakup, and emission of silicate and water-ice-rich ejecta. The waterpoor impactee would still absorb and channel the received impact energy via silica production, so that the observed silica in the equal-sized body impact case would derive mainly from the impactee. (Note that extensive water-ice thermal buffering could also mean that the relative velocity of interaction of the two bodies could be higher, up to 30% greater than the 5–10 km $\rm s^{-1}$ quoted for the partial conversion of dry silicates to silicas, while still allowing impactor silicate survival and making the creation of silicas from the impactee even more efficient.)

We can thus argue from simple impact models and first principles that the η Corvi silicate/carbonaceous debris is likely KBO- impactor composition dominated in all scenarios, and we recover the close match between the η Corvi and HD 100546 silicates; the main source of the silicas, however, could be from either body and is ill determined. However, caution suggests that detailed thermo-physical and compositional impact modeling, beyond the scope of this paper, is required to properly address these issues and study all possible impact scenarios.

5.3. Eliminated Model Scenarios

In our study of the η Corvi system, we have considered a number of non-impact means of creation and dispersal of the observed material, but we can rule out each in turn on simple physical grounds. Three other main mechanisms come to mind: cometary sublimation, volcanic/geyser moon emission, and P-R drag of Kuiper Belt dust.

Sublimation from a cometary body can produce primitive circumstellar material, but without any appreciable silica content (Figure 3, Section 2.3). Masswise, even the largest solar system comet ever recorded would produce many orders of magnitude less dust than the observed η Corvi excess (Section 5.2.1). A huge swarm of freely sublimating comets might produce enough dust, but it would also produce material from the sublimation edge at \sim 10 AU inwards past the system ice line at 5.5 AU, filling the inner system. There is, however, no evidence for any warm dust outside 3.0 AU in the VLT interferometry of Smith et al. (2009), nor outside 3.5 AU in the combined *Spitzer* MIPS 70 μ m

photometry, CSO/SHARCII 350 μ m photometric imagery, and 8–13 μ m Keck Interferometer Nuller visibility measurements of Bryden et al. (2009).

Volcanic or geyser emission from a primitive composition icy moon (e.g., Enceladus (Waite et al. 2009) or Phoebe (Clark et al. 2005)) driven by gravitational tides or an orbital resonance as it orbits around a gas giant parent could possibly produce the right mix of material, as suggested by recent in situ Cassini measurements of water and silica rich dust emanating from the interior of Saturn's moon Enceladus (Postberg et al. 2009). However, there are no known volcanoes on any of the solar system planets or moons, even Io, that could erupt material into interplanetary space and intercept the amount of starlight required to produce $L_{\rm IR}/L_{\rm bol} \sim 3 \times 10^{-4}$. The same strong gravitational tidal heating that drives these sources also captures the dusty material released from the small source moons into bound giant planet system orbits, producing a very asymmetric, and likely detectable, localization of warm dust around the primary. Further complicating this scenario is that such a moon would be the equivalent of an active Io or Enceladus-like body around a warm Jupiter at 1.5 AU in the solar system, with LTE ~ 250 K, and would most likely consist of highly processed and differentiated material, very different from what is seen. Finally, no large Jupiter-mass planet at \sim 3 AU has been reported for the η Corvi system (Lagrange et al. 2009).

Another possible creation mechanism for the warm dust seen in the η Corvi system is the forced in-spiraling, via P-R drag, of dust produced in the system's Kuiper Belt at \sim 150 AU, in a continuous disk of material extending down to the inner reaches of the system. In order to be consistent with our finding of the hottest, smallest dust grains at 350 K, this in-spiraling must stop at \sim 3 AU from the primary (Section 4.3). Cessation of the in-spiraling could be caused by sublimative losses of the icy component of Kuiper Belt dust, leading to a "sublimation barrier" (Kobayashi et al. 2008, 2009) and eventual repulsion and out-sweeping of the dust by radiation pressure. (In our own solar system, with an ice line at \sim 2.5 AU, the first bodies with notably stable surface ice reside at 5.2 AU and beyond, and HD100546 has an extensive disk of cold dust massing $> 10^{22}$ kg reaching from its Kuiper Belt to its ice line at \sim 13 AU (Grady et al. 2005; Lisse et al. 2007a).) The expected minimum distance for this effect to operate, though, is at about twice the ice line distance from the primary star, or $\sim 10 \,\mathrm{AU}$ (the ice line for η Corvi, at $L \sim 4.9 L_{\odot}$, is at ~ 5.5 AU).

If we ignore the effects of sublimation, another potential method of terminating the dust in-spiraling at \sim 3 AU would be the presence of a large Jupiter-sized body at this distance, much as models of the solar system's Kuiper Belt material (Liou & Zook 1999; Stark & Kuchner 2009) show a huge drop in the inflowing material at the orbit of Saturn. As in the collisionally produced case, this argues for a planet-sized object at 3 AU and a large production rate of Kuiper Belt dust, perhaps produced by a giant planet at 94–115 AU (i.e., in a 2:1 or 3:2 resonance with 150 AU KBOs). Again, however, no large Jupiter-mass planet at \sim 3 AU has been reported for the η Corvi system (Lagrange et al. 2009)

Arguing strongly against either in-spiraling scenario, however, is the lack of imaging evidence for warm dust outside 3.0–3.5 AU in the system (Bryden et al. 2009; Smith et al. 2009; Matthews et al. 2010; Figure 2(d))—there appears to be no significant amount of dust in the regions between the cold outer sub-mm disk and the inner warm dust reservoir, and the two dust populations are distinctly separated in space. We thus conclude

that P-R drag is currently not the dominant mechanism at work in η Corvi's Kuiper Belt. This is unexpected for a steady state or equilibrium debris disk system slowly delivering Kuiper Belt material in-system, but is not at all surprising for an excited or impulsive system, as dust-dust collisions and radiative blowout will dominate if the dust density is high or the sub-mm dust has been in orbit for less than ~ 1 Myr.

5.4. Collisional Implications, Planet Detections, and LHB Delivery

Combined with independent sub-millimeter observations of a large amount of cold icy KBO material located at ~150 AU in η Corvi (Wyatt et al. 2005; Matthews et al. 2010), indicating a massive, excited Kuiper Belt producing $\sim 0.04 M_{\text{Earth}}$ of dust by collisions (the LTE \sim 35 K dust is much too cold to be a sublimation product), our spectral and mineralogical analysis argues strongly for warm dust at \sim 3 AU that is not only derived from a KBO or KBOs, but from bodies scattered into the inner regions of the η Corvi system within the last few thousand years by the same mechanism that caused the large sub-millimeter excess at \sim 150 AU (Wyatt et al. 2005; Moór et al. 2009; Figure 8). Dynamical considerations, like Tisserand parameter conservation, imply that the KBO was delivered via gradual in-spiraling after multiple planetary scattering events (Bonsor et al. 2011), and not direct scattering into a collision (Figure 8; typical transfer times are \sim 1 kyr). Also, with perihelion velocities with respect to the η Corvi primary star on the order of 50 km s⁻¹, any body scattered onto an orbit with aphelion at 150 AU and perihelion at 3 AU would have so much specific kinetic energy relative to the $\sim 20 \text{ km s}^{-1}$ of a planetesimal in an approximately circular orbit at 3 AU as to melt, vaporize, and transform all the usual olivine and pyroxene constituents into silica hypervelocity impact products.

A planetary migration scenario (Gomes et al. 2005; Wyatt et al. 2005) would provide the Kuiper Belt excitation and scattering required to produce all the observed phenomena in the η Corvi system—as Neptune migrated outward in our solar system, it swept mean motion resonances across the inner KB objects, pumping up their eccentricities and scattering objects throughout the solar system, forcing eventual collisions. Stern (1996) and Raymond et al. (2011) argue instead that the simple presence of a large outer planet, coupled with a massive Kuiper Belt, can lead to LHB instabilities and scattering on Gyr timescales. In either case, the estimated "transfer time" for such a gradual in-scattering in our solar system is on the order of 10³–10⁵ yr (A. Morbidelli 2011, private communication), of the same order as the estimated age of the η Corvi dust belts. It is exciting to consider that the same series of circumstances in our own solar system could have led to the formation of the polyglot, compound, primitive, and carbon-rich parent body for the Ureilite meteorites (Jenniskens et al. 2010, and references therein) from a KBO.

Recent work by Greaves & Wyatt (2010) has suggested that the solar system is a very dust-poor place when compared to other Sun-like star systems, ranking in the bottom 2%–3% by interplanetary dust content while ranking near the too in number of planets. Both our asteroid and Kuiper belts are thought to be highly depleted, by factors of 100–1000, versus their original mass densities (Chambers 2004 and references therein). The natural inference is that the presence of an unusually large number of massive planetary bodies in our solar system has caused the removal of the majority of the potential parent bodies for dust production through planetary migration. The

same unusually dust-free solar system we see today underwent an unusual period of small body scattering and removal in the 0.5–1.0 Gyr timeframe. η Corvi would seem to be doing the same.

(Note: we estimate that alternative reasons for Kuiper Belt destabilization in η Corvi, like Galactic tides or passing stars, are unlikely to be causing η Corvi's Kuiper Belt excitation. η Corvi is currently at Galactic coordinates l=296.1792, b=+46.4217 (J2000), farther off the galactic plane than the solar system by $\sim \sqrt{2} \times 18.2$ pc, in a relatively low stellar density region, and its Kuiper Belt is unlikely to be affected by galactic or stellar tidal interactions any more than our own solar system is currently.)

This line of reasoning has naturally led us to consider the probable nature of the planet-sized perturbing body at \sim 100 AU in the η Corvi system. (We note here that Bonsor et al. 2011 argue that a minimum of not one, but three large planetary perturbers, with orbital semi-major axes at approximately 100, 58, and 23 AU, are required to transfer a KBO from 150 AU into 3 AU. Unfortunately, from the present set of observations the dynamical model constraints on the perturbing bodies are not very strong without making some assumptions.) The main constraints on the putative outermost major orbital perturber are the location of the warm dust, the upper limit of $5-10 \,\mathrm{km \, s^{-1}}$ on $v_{\rm impact}$, and the location of the perturber. Strictly speaking, any eccentricity from e = 0 up to e = 1 for the perturber is possible, because the latter would give a collision velocity of 8 km s⁻¹ for a KBO and impactee on aligned ($\Delta inclination = 0^{\circ}$) orbits. We thus end up with a constraint on the location of the outer planet that depends on the assumed mass (or rather escape velocity) of the impactee. We can constrain the eccentricity further if the impacted object at 3 AU is a planet with an escape velocity of \sim 5 km s⁻¹ in a coplanar orbit, since then the relative velocity of the impactor would have to be less than 5 km s⁻¹, requiring the eccentricity of the impactor and the perturber(s) to be e $\ll 1$ in order for the total impact velocity to fall in the range $5-10 \text{ km s}^{-1}$. In this latter case, the initial perturber is likely to be an ice giant or Jovian planet in 2:1 or 3:2 resonance with the system's KBOs, i.e., at a distance 94–114 AU from the η Corvi primary, for a Kuiper Belt is centered at 150 AU. Future searches for migrating planetary bodies in this system at 100–150 AU from the η Corvi primary are thus highly warranted. They may be difficult, however—as any 1 Gyr old planet-sized body located in this region will be relatively "cold," within 10%–20% of LTE, unlike the hot young Jupiters imaged in the HR 8799 (Marois et al. 2008) and Beta Pic systems (Lagrange et al. 2009).

Once we accept the KBO collisional hypothesis, another intriguing possibility occurs—that dynamical stirring of the η Corvi Kuiper Belts is ongoing, small icy planetesimals are flying every which way as they are strongly scattered, and that LHBlike collisions are happening—collisions with a small, rocky planet at \sim 3 AU from the η Corvi F2V primary that is spraying large amounts of free-flying primitive dust and debris into interplanetary space on kyr to Myr timescales. It is important to remember that the detection of collisional products implies not only an impactor, but also an impactee, and are thus an indirect method of planet detection. As stated in Section 4, the mineralogical and size distribution evidence indicates that the impactor and impactee collided on the order of 10³ years ago, at a velocity of interaction between 5 and 10 km s⁻¹. Since the final impact velocity will be the objects' relative velocity, increased by the gravitational acceleration of the impactee (adding roughly an amount V_{escape} to the total), and decreased by any drag forces from the impactee's atmosphere (vanishingly small for an $\sim\!100~\rm km$ radius body, relatively small for a 1 km impactor), the 10 km s $^{-1}$ upper limit on the velocity of interaction sets constraints on both the size of the impactee and the orbit of the impactor. Specifically, as relative velocities are likely to be nonnegligible, the impactee must have an escape velocity, $V_{\rm escape}\!<\!10~\rm km~s^{-1}$, and thus a mass below 1 $M_{\rm Earth}$. Deep searches for a small terrestrial sized planet at $\sim\!3~\rm AU$, near the middle of the THZ of the η Corvi system, should thus be conducted (current searches place relatively weak upper limits of a 2 $M_{\rm Jup}$ sized planet in a 100 day orbit; Lagrange et al. 2009). Direct searches will likely be challenging, however, given current capabilities for detection, even for the relatively nearby η Corvi system at 18 pc distance.

Finally, it is interesting to speculate on the effect of the LHB on the Earth and other Earth-like bodies. Timing evidence for an LHB at 4.1 - 3.8 Gyr has been found in Apollo samples returned from the Moon (Turner et al. 1973; Tera et al. 1974) and lunar meteorite isotopic studies (e.g., Cohen et al. 2000), and in iridium abundance measurements of impact craters in 3.8 Gyr old Greenland strata (Jørgensen et al. 2009). It has frequently been noted that the end of the LHB appears to roughly coincide with the first records of life on Earth (e.g., Westall 2008 and references therein). It is not clear, however, if the causal connection is due to the delivery of important water- and organics-rich material to the Earth by LHB impactors, or due to the clearing out of most of the planet crossing small bodies in the solar system, and the cessation of frequent life-destroying major impacts. We can say from this work that the contents of our purported medium-sized Kuiper Belt impactor(s) in the η Corvi system appear to be very water- and organics-rich, even after impact disruption and fragmentation in the inner system, and appear to have been an important source for delivery of astrobiologically important materials to a rocky planetesimal in the system's THZ, at \sim 3 AU distance from the F2V η Corvi primary. The iridium abundance values found by Jørgensen et al. (2009) argue for similarly primitive icy impactors as the cause of the terrestrial Greenland impact craters during the LHB; the recent fall in 2008 of the Almahata Sitta Ureilite meteorite (Jenniskens et al. 2010) provided a direct contemporary example of abundant organics delivery (Sandford et al. 2010; Zolensky et al. 2010) to the Earth.

Literature estimates of the total amount of mass delivered to THZ objects during the solar system's LHB include 2×10^{17} to the Moon and 4×10^{18} to the Earth (Nesvorný et al. 2010, assuming multiple comets); 2×10^{18} kg to the Moon and 4×10^{19} kg to the Earth (H. Levison 2010, private communication, for large KBO deliverers); and $2-7\times 10^{20}$ kg to the Earth of asteroidal meteoritic material (Court & Sephton 2009). These amounts are close to the total amount of warm dust mass we find delivered to ~ 3 AU in the η Corvi system, $\geqslant 9\times 10^{18}$ kg. With respect to water delivery, the mass of circumstellar water ice and gas we detect in the η Corvi system, between 5×10^{17} kg (for 5% relative mass of H_2O in 9×10^{18} kg total of $0.1-100~\mu m$ particles) and 5×10^{20} kg (for 5% relative mass of H_2O in 9×10^{21} kg total in 0.1-100 m particles), is on the order of 0.03%-30% of the mass of the Earth's oceans.

6. CONCLUSIONS

The circumstellar excess spectrum in the \sim 1 Gyr old η Corvi system most closely resembles the \sim 10 Myr old dust found around young Herbig stars with late-stage primordial disks like HD 100546, material of near-solar composition that is primitive

and still in the process of assembling planetary bodies, accreting onto the central star, and dissipating into the ISM, rather than the material found around HD 113766 (S-type asteroid debris) or around the older stars HD 69830, ID8, and P1121 (C-type asteroid debris). We interpret this as demonstrating that the parent body for the η Corvi warm circumstellar dust was a large object created early in the system's history, that it formed outside the ice line of the η Corvi system, and that it retained much of its icy volatiles and primitive material. The amount of debris is large, much more than the largest comet ever seen in the solar system (C/1995 O1 Hale-Bopp) and much more like the size of a large Centaur or Kuiper Belt object (r >130 km), massive enough that if collected into one body, it would mass at least 9×10^{18} kg (and possibly as much as 10²² kg if 100 m debris fragments exist) and could easily have retained abundant primitive carbonaceous material due to its relatively large escape velocity. The $\sim 30\%$ abundance of silica by surface area in the circumstellar dust has not been seen in any of the other cometary systems studied to date by our group, and the amount of primitive carbonaceous dusty materials producing 6–8 μ m emmission is also extremely high. The dust is in steady-state equilibrium with the stellar radiation field and collisional grinding. We conclude that the silica was created at moderate relative velocities (5–10 km s⁻¹) in an impact event at \sim 3 AU created after multiple scatterings and perturbations of a KBO's orbit, an event that occurred between a primitive, water- and carbon-rich Kuiper-Belt-like-object and a small (<1 $M_{\rm Earth}$) rocky planet/planetesimal at \sim 3 AU over 10³ yr ago. The driver for the infalling KBO was likely a perturbing ice giant or Jovian planet at ~ 100 AU.

Thus, we have good evidence at 1.1–1.7 Gyr in the η Corvi system for the impact by a wet planetesimal (or planetesimals of equivalent mass) with radius ≥200 km onto a larger body at \sim 3 AU at moderate relative velocities, delivering significant amounts of water and organic materials to the system's THZ. The timing and relative location of the impact are similar to the predicted events occurring at the Earth and Moon in the solar system's THZ, during the era of the LHB at 0.6-0.8 Gyr. There are many similarities between this scenario and the inferred origin of the organics-rich Ureilite meteorite parent body in our solar system (Herrin et al. 2010). There is also a very good spectral match between the η Corvi Spitzer spectrum and the average spectrum of the 2008 Sudan Ureilite meteorite fall in Sudan in 2008, which delivered carbon-rich material to the Earth (Sandford et al. 2010).

This paper was based on observations taken with the NASA Spitzer Space Telescope, operated by JPL/CalTech, and on observations taken with the SpeX $0.8-5.5 \mu m$ Medium-Resolution Spectrograph and Imager, funded by the National Science Foundation and NASA and operated by the NASA Infrared Telescope Facility. The authors thank A. Bonsor (bonsor@ast.cam.ac.uk), G. Bryden (Geoffrey.Bryden@jpl.nasa.gov), E. Mamajek (emamajek@ pas.rochester.edu), J. Emery (jemery2@utk.edu), G. Flynn (flynngj@plattsburgh.edu), J. Greaves (jsg5@st-andrews.ac.uk), T. Löhne (tloehne@astro.uni-jena.de), T. Mittal (mittal.tushar22) @gmail.com), D. O'Brien (obrien@psi.edu), J. Plescia (Jeffrey.Plescia@jhuapl.edu), J. Rayner (rayner@irtf.ifa.hawaii. edu), A. Ross (aidan.ross@ucl.ac.uk), S. Sandford (Scott.A. Sandford@nasa.gov), C. Stark (christopher.c.stark@nasa.gov), G. Sloan (sloan@isc.astro.cornell.edu), R. Stroud (rms@anvil. nrl.navv.mil), and M. Zolensky (michael.e.zolensky@nasa.gov)

for many useful discussions contributing to the analysis and discussion presented in this paper. C. Lisse gratefully acknowledges support for performing the modeling described herein from JPL contract 1274485, the APL Janney Fellowship program, and NSF Grant AST-0908815.

REFERENCES

Adam, J. R. K., Baker, J. A., & Wiedenbeck, M. 2002, Earth & Planet. Sci. Lett., 202, 577 (and references therein)

A'Hearn, M. F., Belton, M. J. S., Delamere, W. A., et al. 2005, Science, 310,

A'Hearn, M. F., Belton, M. J. S., Delamere, W. A., et al. 2011, Science, 332,

Backman, D., & Paresce, F. 1993, in Protostars and Planets III, ed. E. Levy, J. Lunine, & M. Matthews (Tucson, AZ: Univ. Arizona Press), 1253

Backman, D., Marengo, M., Stapelfeldt, K., et al. 2009, ApJ, 690, 1522

Barucci, M. A., Cruikshank, D. P., Dotto, E., et al. 2005, A&A, 439, L1

Beichman, C. A., Bryden, G., Gautier, T. N., et al. 2005, ApJ, 626, 1061

Beichman, C. A., Lisse, C. M., Tanner, A., et al. 2011, ApJ, in press (arXiv:1108.4704)

Benz, W., Anic, A., Horner, J., & Whitby, J. A. 2007, Space Sci. Rev., 132, 189 (and references therein)

Bertelli, G., Nasi, E., Girardi, L., & Marigo, P. 2009, A&A, 508, 355

Bockelee-Morvan, D., Biver, N., Moreno, R., et al. 2001, Science, 292, 1339

Bonsor, A., Mustill, A. J., & Wyatt, M. C. 2011, MNRAS, 414, 930

Brown, M. E. 2010, BAAS, 42, 991

Brown, M. E., Ragozzine, D., Stansberry, J., & Fraser, W. C. 2010, AJ, 139,

Brownlee, D. E., Tsou, P., Aléon, J., et al. 2006, Science, 314, 1711

Bryden, G., Stapelfeldt, K., Dowell, C. D., et al. 2009, BAAS, 41, 209 Cami, J., Bernard-Salas, J., Peeters, E., & Malek, S. E. 2010, Science, 329, 1180

Cardelli, J. A., Clayton, G. C., & Mathis, J. S. 1989, ApJ, 345, 245

Carpenter, J., Bouwman, J., Mamajek, E. E., et al. 2009a, ApJS, 181, 197

Carpenter, J., Mamajek, E. E., Hillenbrand, L. A., & Meyer, M. R. 2009b, ApJ, 705, 1646

Casagrande, L., Schönrich, R., Asplund, M., et al. 2011, A&A, 530, A138

Chambers, J. E. 2004, Earth Planet Sci. Lett., 223, 241

Chapman, C. R., Cohen, B. A., & Grinspoon, D. H. 2007, Icarus, 189, 233

Chen, C. H., Li, A., Bohac, C., et al. 2007, ApJ, 666, 466

Chen, C. H., Sargent, B. A., Bohac, C., et al. 2006, ApJS, 166, 351

Chihara, H., Koike, C., Tsuchiyama, A., Tachibana, S., & Sakamoto, D. 2002, A&A, 391, 267

Cintala, M. J., & Grieve, R. A. 1998, Meteor. Planet. Sci., 33, 889

Clampin, M., & Wisniewski, J. 2011, HST program ID 10244

Clark, R. N., Brown, R. H., Jaumann, R., et al. 2005, Nature, 435, 66 Cohen, B. A., Swindle, T. D., & Kring, D. A. 2000, Science, 290, 1754

Court, R. W., & Sephton, M. A. 2009, Geochim. Cosmochim. Acta, 73, 3512

Currie, T., Balog, Z., Kenyon, S. J., et al. 2007, ApJ, 659, 599

Currie, T., Kenyon, S. J., & Balog, Z. 2008a, ApJ, 672, 558

Currie, T., Lada, C. J., Plavchan, P., et al. 2009, ApJ, 698, 1

Currie, T., Lisse, C. M., Sicilia-Aguilar, A., Rieke, G. H., & Su, K. Y. L. 2011, ApJ, 734, 115

Currie, T., Plavchan, P., & Kenyon, S. J. 2008b, ApJ, 688, 597

Cushing, M. C., Vacca, W. D., & Rayner, J. T. 2004, PASP, 116, 362

Czechowski, A., & Mann, I. 2007, ApJ, 660, 1541

Dalle Ore, C. M., Barucci, M. A., Emery, J. P., et al. 2009, A&A, 501, 349

Draine, B. T., & Li, A. 2007, ApJ, 657, 810

Edoh, T. 1983, PhD thesis, Univ. Arizona

El Goresy, A., Chen, M., Gillet, P., Künstler, F., & Stähle, V. 1999, Meteor. Planet. Sci., 34, 125E

El Goresy, A., et al. 2003, LPSC, 34 Abstract No. 1016E

El Goresy, A., et al. 2004, Meteor. Planet. Sci., 39, 5061

Farinella, P., & Davis, D. R. 1996, Science, 273, 938

Fujiwara, H., Yamashita, T., Ishihara, D., et al. 2009, ApJ, 695, L88

Gaspar, A., Rieke, G. H., Su, K. Y. L., et al. 2009, ApJ, 697, 1578

Gisquel, A., Bockelée-Morvan, D., Zakharov, V. V., et al. 2011, EPSC Abstracts Vol. 6, EPSC-DPS2011-233-5

Glaccum, W. J. 1999, PhD thesis, Univ. Chicago

Gomes, R., Rieke, G. H., Su, K. Y. L., et al. 2005, Nature, 435, 466

Goodrich, C. A. 1992, Meteoritcs, 27, 327

Grady, C. A., Devine, D., Woodgate, B., et al. 2005, ApJ, 620, 470

Greaves, J. S., Holland, W. S., Moriarty-Schieven, G., et al. 1998, ApJ, 506,

Greaves, J. S., & Wyatt, M. C. 2010, MNRAS, 404, 1944

Grieve, R. A., & Cintala, M. J. 1992, Meteoritics, 27, 526

```
THE ASTROPHYSICAL JOURNAL, 747:93 (25pp), 2012 March 10
Grigorieva, A., Thébault, Ph., Artymowicz, P., & Brandeker, A. 2007, A&A,
Groussin, O., A'Hearn, M. F., Li, J.-Y., et al. 2007, Icarus, 187, 16
Hanner, M. S 1984, Adv. Space Res., 4, 189
Hanner, M. S., & Zolensky, M. E. 2010, in Astromineralogy, Vol. 815, ed. T.
   Henning (Berlin: Springer), 203
Hernandez, J., Calvet, N., Hartmann, L., et al. 2009, ApJ, 707, 705
Herrin, J. S, Zolensky, M. E., Ito, M., et al. 2010, Meteor. Planet. Sci., 45, 1789
Higdon, S. J. U., Devost, D., Higdon, J. L., et al. 2004, PASP, 116, 975
Holland, W. S., Greaves, J. S., Dent, W. R. F., et al. 2003, ApJ, 582, 1141
Jenniskens, P., Vaubaillon, J., Binzel, R. P., et al. 2010, Meteor. Planet. Sci., 45,
   1590
Jørgensen, U. G., Appel, P. W. U., Hatsukawa, Y., et al. 2009, Icarus, 204, 368
Jura, M., Farihi, J., Zuckerman, B., & Becklin, E. E. 2007, AJ, 133, 1927
Kalas, P., Graham, J. R., Chiang, E., et al. 2008, Science, 322, 1345
Keller, L. P., Hony, S., Bradley, J. P., et al. 2002, Nature, 417, 148
Kemper, F., Jäger, C., Waters, L. B. F. M., et al. 2002, Nature, 415, 295
Kenyon, S. J., & Bromley, B. C. 2004, ApJ, 602, L133
Kenyon, S. J., & Bromley, B. 2008, ApJS, 179, 451
Kenyon, S. J., & Bromley, B. 2010, ApJS, 188, 242
Kimura, Y., Kurumada, M., Tamura, K., et al. 2005, A&A, 442, 507
Kobayashi, H., Kurumada, M., Tamura, K., et al. 2008, Icarus, 201, 395
Kobayashi, H., Watanabe, S.-I., Kimura, H., & Yamamoto, T. 2009, Icarus, 195,
Koeberl, C. 1988, Meteoritics, 23, 161
Koike, C., Tsuchiyama, A., Shibai, H., et al. 2000, A&A, 363, 1115
Koike, C., Chihara, H., Tsuchiyama, A., et al. 2002, A&A, 399, 1101
Krasnopolsky, V. A., Moroz, V. I., Krysko, A. A., et al. 1987, A&A, 187, 707
Kring, D. A., & Cohen, B. A. 2002, J. Geophys. Res., 107, 5009
Krivova, N. A., Krivov, A. V., & Mann, I. 2001, ApJ, 539, 424
Kuchner, M. J., & Stark, C. C. 2010, AJ, 140, 1007
Lagrange, A. M., Desort, M., Galland, F., Udry, S., & Mayor, M. 2009, A&A,
   495, 335
Lawler, S. M., Beichman, C., Bryden, G., et al. 2009, ApJ, 705, 89
Lebouteiller, V., Bernard-Salas, J., Sloan, G. C., & Barry, D. J. 2010, PASP,
Lien, D. 1990, ApJ, 355, 680
Liou, J., & Zook, H. A. 1999, AJ, 118, 580
Lisse, C. M. 2002, Earth Moon and Planets, 90, 497
Lisse, C. M., A'Hearn, M. F., Hauser, M. G., et al. 1998, ApJ, 496, 971
Lisse, C. M., Beichman, C. A., Bryden, G., & Wyatt, M. C. 2007b, ApJ, 658,
Lisse, C. M., Chen, C. H., Wyatt, M. C., & Morlok, A. 2008, ApJ, 673, 1106
Lisse, C. M., Chen, C. H., Wyatt, M. C., et al. 2009, ApJ, 701, 2019
Lisse, C. M., Fernández, Y. R., A'Hearn, M. F., et al. 2004, Icarus, 171, 444
Lisse, C. M., Kraemer, K. E., Nuth, J. A., Li, A., & Joswiak, D. 2007a, Icarus,
   187, 69
Lisse, C. M., VanCleve, J., Adams, A. C., et al. 2006, Science, 313, 635
Lisse, C. M., et al. 2010, LPSC, 41, Abstract 1533, 77
Lodders, K. 2003, ApJ, 591, 1220
Löhne, T., Krivov, A. V., & Rodmann, J. 2008, ApJ, 673, 1123
Mallik, S. V., Parthasarathy, M., & Pati, A. K. 2003, A&A, 409, 251
Marinova, M. M., Aharonson, O., & Asphaug, E. 2011, Icarus, 211, 960
Marois, C., Macintosh, B., Barman, T., et al. 2008, Science, 322, 1348
Matthews, B. C., Sibthorpe, B., Kennedy, G., et al. 2010, A&A, 518, L135
Melis, C., Zuckerman, B., Rhee, J. H., & Song, I. 2010, ApJ, 717, L57
Melosh, H. J., & Tonks, W. B. 1993, Meteoritics, 28, 398
Melosh, H. J., & the Deep Impact Team. 2006, LPSC, 37, 1165
Millan-Gabet, R., et al. 2009, Astro2010: The Astronomy and Astrophysics
   Decadal Survey, Science White Papers, no. 206
Millan-Gabet, R., Serabyn, E., Mennesson, B., et al. 2011, ApJ, 734, 67
Moór, A., Apai, D., Pascucci, I., et al. 2009, ApJ, 700, L25
Morales, F. Y., Werner, M. W., Bryden, G., et al. 2009, ApJ, 699, 1067
Morlok, A., Köhler, M., & Grady, M. M. 2008, Meteor. Planet. Sci., 43, 1147
Morlok, A., Koike, C., Tomioka, N., Mann, I., & Tomeoka, K. 2010, Icarus,
   207, 45
Nesvorný, D., Jenniskens, P., Levison, H. F., et al. 2010, ApJ, 713, 816
```

Nordstrom, B., Mayor, M., Andersen, J., et al. 2004, A&A, 418, 989

Okamoto, Y. K., Kataza, H., Honda, M., et al. 2004, Nature, 431, 660

O'Keefe, J. D., & Ahrens, T. J. 1982, J. Geophys. Res., 87, 6668

Postberg, F., Kempf, S., Schmidt, J., et al. 2009, Nature, 459, 1098

O'Keefe, J. D., & Ahrens, T. J. 1985, Icarus, 62, 328

1985, ApJ, 290, L41

Nuth, J. A., Moseley, S. H., Silverberg, R. F., Goebel, J. H., & Moore, W. J.

Raymond, S. N., Armitage, P. J., Moro-Martín, A., et al. 2011, A&A, 530, A62

```
Rayner, J. T., Cushing, M. C., & Vacca, W. D. 2009, ApJS, 185, 289
Rayner, J. T., Toomey, D. W., Onaka, P. M., et al. 2003, PASP, 115, 362
Reach, W. T., Lisse, C., von Hippel, T., et al. 2009, ApJ, 693, 697
Reach, W. T., Vaubaillon, J., Lisse, C. M., Holloway, M., & Rho, J. 2010, Icarus,
   208, 276
Rhee, J. H., Song, I., & Zuckerman, B. 2008, ApJ, 675, 777
Richardson, J. E., Melosh, H. J., Lisse, C. M., & Carcich, B. 2007, Icarus, 190,
Rieke, G. H., Su, K. Y. L., Stansberry, J. A., et al. 2005, ApJ, 620, 1010
Ross, A. J., et al. 2010, MetSoc 2010, Abstract no. 5062
Ryder, G. 2003, Astrobiology, 3, 3
Ryder, G. 2002, J. Geophys. Res., 107, 50221
Sandford, S. A., Milam, S. N., Nuevo, M., Jenniskens, P., & Shaddad, M. H.
   2010, Meteor. Planet. Sci., 45, 1821
Sargent, B., Forrest, W. J., D'Alessio, P., et al. 2006, ApJ, 645, 395
Sargent, B. A., Forrest, W. J., Tayrien, C., et al. 2009, ApJ, 690, 1193
Sheret, I., Dent, W. R. F., & Wyatt, M. C. 2004, MNRAS, 348, 1282
Sitko, M. L., Lisse, C. M., Kelley, M. S., et al. 2011, AJ, 142, 80
Smith, R., Wyatt, M. C., & Dent, W. R. F. 2008, A&A, 485, 897
Smith, R., Wyatt, M. C., & Haniff, C. A. 2009, A&A, 503, 265
Soderblom, L. A., Boice, D. C., Britt, D. T., et al. 2004, Icarus, 167, 4
Song, I., Zuckerman, B., Weinberger, A. J., & Becklin, E. E. 2005, Nature, 436,
Stark, C. C., Kuchner, M. J., Traub, W. A., et al. 2009, ApJ, 703, 1188
Stark, C. C., & Kuchner, M. J. 2009, ApJ, 707, 543
Stern, R. A., Schmitt, J. H. M. M., & Kahabka, P. T. 1995, ApJ, 448, 683
Stern, S. A. 1996, AJ, 124, 2297
Stroud, R. M., Chisholm, M. F., Heck, P. R., Alexander, C. M. O'D., & Nittler,
   L. R. 2011, ApJ, 738, L27
Su, K. Y. L., Rieke, G. H., Stansberry, J. A., et al. 2006, ApJ, 653, 675
Sunshine, J., A'Hearn, M. F., Groussin, O., et al. 2006, Science, 311, 1453
Tera, F., Papanstassiou, D. A., & Wasserburg, G. J. 1974, Earth Planet. Sci.
   Lett., 22, 1
Thommes, E. W., Duncan, M. J., & Levison, H. F. 2002, AJ, 123, 2862
Tomioka, N., Tomeoka, K., Nakamura-Messenger, K., & Sekine, T. 2007,
   Meteorit. Planet. Sci., 42, 19
Tsiganis, K., Gomes, R., Morbidelli, A., & Levison, H. F. 2005, Nature, 435,
Turner, G., Cadogan, P. H., & Yonge, C. J. 1973, in Proc. Lunar Planet. Sci.
   Conf., Vol. 4, Argon Selenochronology, 1889
Vacca, W. D., Cushing, M. C., & Rayner, J. T. 2003, PASP, 115, 389
van den Ancker, M. E., The, P. S., Tjin A. Djie, H. R. E., et al. 1997, A&A, 324,
Waite, J. H., Lewis, W. S., Magee, B. A., et al. 2009, Nature, 460, 487
Warren, P. H. 2008, Geochim. Cosmochim. Acta, 72, 3562
Watson, D. M., Kemper, F., Calvet, N., et al. 2004, ApJS, 154, 391
Weinberger, A. J., Becklin, E. E., & Schneider, G. 2003, in ASP Conf. Ser. 294,
   Scientific Frontiers in Research on Extrasolar Planets, ed. D. Deming &
   S. Seager (San Francisco, CA: ASP), 253
Weinberger, A. J., Becklin, E. E., Song, I., & Zuckerman, B. 2011, ApJ, 726, 72
Westall, F. 2008, Space Sci. Rev., 135, 95
Wetherill, G. W. 1975, Annu. Rev. Nucl. Part. Sci., 25, 283
Wilson, L., Goodrich, C. A., & van Orman, J. A. 2008, Geochim. Cosmochim.
   Acta, 72, 6154
Wyatt, M. C. 2003, ApJ, 598, 1321
Wyatt, M. C. 2006, ApJ, 639, 1153
Wyatt, M. C. 2008, Annu. Rev. Astron. Astrophys., 46, 339
Wyatt, M. C., Booth, C. J., & Booth, M. 2011, Celestial Mech. Dyn. Astron.,
   111.1
Wyatt, M. C., Booth, M., Payne, M. J., & Churcher, L. J. 2010, MNRAS, 402,
Wyatt, M. C., & Dent, W. R. F. 2002, MNRAS, 334, 589
Wyatt, M. C., Dent, W. R. F., & Greaves, J. S. 2003, MNRAS, 342, 876
Wyatt, M. C., Dermott, S. F., Telesco, C. M., et al. 1999, ApJ, 527, 918
Wyatt, M. C., Greaves, J. S., Dent, W. R. F., & Coulson, I. M. 2005, ApJ, 620,
```

Abstract no. 1338 (and references therein)

Planet. Sci., 43, 26

1618

Wyatt, M. C., Smith, R., Greaves, J. S., et al. 2007, ApJ, 658, 572

Zolensky, M., Zega, T. J., Yano, H., et al. 2006, Science, 314, 1735

Zolensky, M., Nakamura-Messenger, K., Rietmeijer, F. J. M., et al. 2008, Meteor.

Zolensky, M. E., Herrin, J., Mikouchi, T., et al. 2010, Meteor. Planet. Sci., 45,

Zolensky, M., et al. 2007, in Lunar and Planetary Science Conference, 38,